## City of Lloydminster 2020 Building Statistics

## Year To Date

Month	Commercial		Industrial		Institutional		Res	idential																Perm	mit Total
WOTE	New Pr	Prt. Improvement I	t. New Prt.	Improvement Prt.	New	Prt. Improvement Prt.	Prt.	New Single Det.	#	Prt.	Semi-Detached #	Prt.	Mobile Home #	Prt.	New Apartment #	Prt.	New Rowhouse #	Prt.	New Townhouse #	Prt.	Improvement Prt.	Garage	# of Dwellings	Prts.	Value (\$)
January	\$0.00	0 \$90,000.00	\$0.00 0	\$0.00 0	\$0.00	0 \$0.00 0	0	\$0.00	0	0	\$0.00 0	0	\$0.00 0	0	\$0.00 0	0	\$0.00 0	0	\$0.00 0	8	\$81,661.00 0	\$0	.00 0	9	\$171,661.00
February	\$350,000.00 1	1 \$450,000.00	\$0.00 0	\$0.00 0	\$0.00	0 \$0.00 0	3	\$724,000.00	3	0	\$0.00 0	0	\$0.00 0	0	\$0.00 0	0	\$0.00 0	0	\$0.00 0	2	\$12,500.00 0	\$0	.00 3	7	\$1,536,500.00
March	\$0.00	0 \$0.00	\$0.00 0	\$0.00  0	\$0.00	0 \$0.00 0	0	\$0.00	0	0	\$0.00 0	0	\$0.00 0	0	\$0.00 0	0	\$0.00 0	0	\$0.00 0	3	\$47,600.00 0	\$0	.00 0	3	\$47,600.00
April	\$0.00	0 \$190,000.00	\$0.00 0	\$0.00 0	\$0.00	0 \$0.00 0	1	\$375,000.00	1	0	\$0.00 0	0	\$0.00 0	0	\$0.00 0	0	\$0.00 0	0	\$0.00 0	2	\$11,000.00 0	\$0	.00 1	6	\$576,000.00
May	\$85,000.00 1	1 \$345,450.00	\$0.00 0	\$0.00 0	\$0.00	0 \$0.00 0	1	\$270,000.00	1	0	\$0.00 0	0	\$0.00 0	0	\$0.00 0	0	\$0.00 0	0	\$0.00 0	8	\$51,800.00 1	\$8,000	1.00	12	\$760,250.00
June	\$0.00	0 \$23,800.00	\$0.00 0	\$0.00 0	\$0.00		0	\$0.00	0	0	\$0.00 0	0	\$0.00 0	0	\$0.00 0	0	\$0.00 0	0	\$0.00 0	9	\$51,700.00 2	\$23,000	0.00	15	\$121,500.00
July	\$0.00	0 \$0.00	\$0.00 0	\$0.00 0	\$0.00	0 \$7,000.00 1	7	\$2,473,000.00	7	0	\$0.00 0	0	\$0.00 0	0	\$0.00 0	0	\$0.00 0	0	\$0.00 0	21	\$299,313.00 0	\$0	.00 7	29	\$2,779,313.00
August	\$0.00	0 \$2,213,580.00	\$3,900,000.00 2	0	\$0.00	0 \$220,140.00 2	4	\$1,252,000.00	4	0	\$0.00 0	0	\$0.00 0	0	\$0.00 0	1	\$560,000.00 4	0	\$0.00 0	6	\$124,200.00 0	\$0	.00	19	\$8,269,920.00
September	\$650,000.00	1 \$503,000.00	\$0.00 0	\$0.00 0	\$0.00		4	\$1,025,000.00	4	0	\$0.00 0	0	\$0.00 0	0	\$0.00 0	0	\$0.00 0	0	\$0.00 0	4	\$72,750.00 2	\$42,000	1.00 4	14	\$2,292,750.00
October	\$0.00	0 \$100,000.00	\$0.00 0	\$0.00 0	\$0.00	0 \$0.00 0	1	\$350,000.00	1	0	\$0.00 0	0	\$0.00 0	0	\$0.00 0	0	\$0.00 0	0	\$0.00 0	4	\$51,100.00 2	\$37,000		8	\$538,100.00
November	\$0.00	0 \$70,000.00	\$0.00 0	\$0.00 0	\$0.00	0 \$0.00 0	2	\$613,000.00	2	0	\$0.00 0	0	\$0.00 0	0	\$0.00 0	0	\$0.00 0	0	\$0.00 0	9	\$198,300.00 2	\$36,000	1.00 2	14	\$917,300.00
December	\$2,500,000.00	1 \$591,500.00	\$0.00 0	\$0.00 0	\$0.00	0 \$585,000.00 1	1	\$281,383.00	1	0	\$0.00 0	0	\$0.00 0	0	\$0.00 0	0	\$0.00 0	0	\$0.00 0	7	\$111,100.00 0	\$0	.00 1	13	\$4,068,983.00
	\$3,585,000.00 4	4 \$4,577,330.00	0 \$3,900,000.00 2	\$0.00 0	\$0.00	0 \$835,140.00 6	24	\$7,363,383.00	24	0	\$0.00 0	0	\$0.00 0	0	\$0.00 0	1	\$560,000.00 4	0	\$0.00 0	83	\$1,113,024.00 9	\$146,000	1.00 28	149	\$18,010,894.00

#### Year To Year Totals

	Commercial		Industrial		Institutional		Res	idential		I														Perm	nit Total
Year	New Prt.	Improvement Prt.	New Prt.	Improvement Prt.	New	Prt. Improvement Prt.	Prt.	New Single Det.	#	Prt.	Semi-Detached #	Prt.	Mobile Home #	Prt.	New Apartment #	Prt.	New Rowhouse #	Prt.	New Townhouse #	Prt.	Improvement Prt.	Garage # of	f Dwellings	Prts.	Value (\$)
2020	\$3,585,000.00 4	\$4,577,330.00 20	\$3,900,000.00 2	\$0.00 0	\$0.00	0 \$835,140.00 6	24	\$7,363,383.00	24	0	\$0.00 0	0	\$0.00 0	0	\$0.00 0	1	\$560,000.00 4	0	\$0.00 0	83	\$1,113,024.00 9	\$146,000.00	28	149	\$18,010,894.00
2019	\$5,875,273.50 4	\$5,461,401.29 31	\$1,900,000.00 2	\$88,000.00 3	\$0.00	0 \$1,992,500.00 6	18	\$5,688,500.00	18	0	\$0.00 0	0	\$0.00 0	0	\$0.00 0	5	\$3,023,276.00 16	0	\$0.00 0	80	\$1,049,400.00 2	\$75,000.00	40	143	\$25,153,350.79
2018	\$2,523,795.00 5	\$6,099,045.00 42	\$0.00 0	\$887,000.00 3	\$0.00	0 \$1,825,866.00 8	38	\$12,041,000.00	38	0	\$0.00 0	0	\$0.00 0	0	\$0.00 0	0	\$0.00 0	0	\$0.00 0	94	\$1,616,700.00 4	\$97,000.00	38	194	\$25,090,406.00
2017	\$10,848,000.00 5	\$6,812,660.00 46	\$1,650,000.00 2	\$476,098.15 5	\$674,000.00	1 \$760,000.00 2	51	\$16,321,900.00	51	0	\$0.00 0	0	\$0.00 0	0	\$0.00 0	0	\$1,545,000.00 8	1	\$465,000.00 4	89	\$1,020,460.00 6	\$121,500.00	63	212	\$40,732,618.15
2016	\$4,858,293.00 7	\$5,687,433.00 35	\$2,400,000.00 5	\$384,000.00 5	\$0.00	0 \$4,580,000.00 3	51	\$16,125,057.00	51	0	\$0.00 0	1	\$85,000.00 1	0	\$0.00 0	1	\$860,000.00 6	0	\$0.00 0	141	\$1,629,521.00 8	\$175,452.00	58	257	\$36,784,756.00
2015	\$36,380,121.00 27	\$12,764,942.00 50	\$9,579,783.00 7	\$450,030.00 3	\$0.00	0 \$14,492,183.00 6	107	\$36,733,668.00	107	0	\$0.00	0	\$0.00 0	0	\$0.00 0	1	\$1,000,000.00 9	2	\$1,200,000.00 8	172	\$6,414,697.61 12	\$255,000.00	124	375	\$119,270,424.61
2014	\$36,105,414.00 17	\$8,760,278.00 37	\$19,218,290.50 11	\$1,217,000.00 3	\$90,000.00	1 \$3,294,000.00 4	254	\$68,331,474.00	245	0	\$0.00 0	3	\$372,000.00 3	6	\$25,358,000.00 300	2	\$1,400,000.00 16	9	\$4,137,218.00 36	217	\$4,247,205.00 44	\$204,000.00	600	599	\$172,734,879.50
2013	\$56,345,014.42 15	\$16,718,307.00 52	\$21,371,379.00 17	\$2,985,404.00 10	\$9,000,000.00	1 \$657,651.00 7	241	\$64,885,874.00	245	0	\$0.00 0	3	\$404,000.00 3	0	\$0.00 0	28	\$13,756,506.00 132	1	\$600,367.00 4	199	\$1,440,943.87 11	\$243,716.00	384	585	\$188,409,162.29
2012	\$10,380,900.00 11	\$6,739,590.00 44	\$13,130,000.00 15	\$7,473,610.00 14	\$45,981,995.00	7 \$1,331,847.00 7	253	\$65,842,990.00	253	0	\$0.00 0	8	\$800,000.00 8	5	\$21,400,000.00 206	24	\$13,504,107.00 115	1	\$524,077.00 4	182	\$1,377,717.00 12	\$285,301.00	586	583	\$188,772,134.00
2011	\$11,167,059.00 17	\$7,150,574.00 42	\$25,931,706.00 27	\$521,500.00 4	\$57,541,220.00	10 \$1,210,229.00 6	234	\$59,614,276.00	234	0	\$0.00 0	8	\$1,004,151.00 8	1	\$4,095,000.00 63	6	\$6,822,325.00 50	3	\$3,643,000.00 18	198	\$1,314,344.00 22	\$310,188.00	373	578	\$180,325,572.00
2010	\$26,663,773.00 10	\$6,615,408.00 56	\$19,983,378.00 9	\$1,068,065.00 6	\$118,000.00	3 \$6,230,023.00 12	180	\$44,756,679.00	180	1	\$435,000.00 2	5	\$641,630.00 5	0	\$0.00 0	1	\$965,000.00 5	3	\$2,684,775.00 27	238	\$2,016,103.00 22	\$286,381.00	219	546	\$112,464,215.00
2009	\$6,953,000.00 6	\$12,225,290.00 31	\$975,000.00 1	\$1,163,500.00 6	\$1,363,000.00	2 \$110,800.00 4	81	\$18,016,975.00	81	0	\$0.00 0	6	\$660,000.00 6	1	\$3,600,000.00 24	0	\$0.00 0	1	\$471,590.00 3	230	\$1,832,793.00 24	\$366,355.00	114	393	\$47,738,303.00
2008	\$8,229,810.00 15	\$8,097,150.00 45	\$5,188,909.00 6	\$329,820.00 2	\$0.00		142	\$33,657,028.73	142	0	\$0.00 0	1	\$131,000.00 1	5	\$24,822,011.00 181	3	\$1,901,920.00 14	2	\$7,355,260.00 42	267	\$2,408,840.00 5	\$76,620.00	380	502	\$96,055,552.73
2007	\$21,023,000.00 13	\$13,405,450.00 45	\$5,330,000.00 9	\$4,698,100.00 10	\$0.00	0 \$2,840,421.00 7	254	\$53,675,345.27	254	1	496,440.00 2	0	\$0.00 0	3	\$8,700,000.00 65	3	\$5,787,318.27 65	0	\$0.00 0	283	\$2,202,077.86 41	\$469,109.03	386	669	\$118,627,261.43
2006	\$5,541,130.00 10	\$7,284,085.24 35	\$9,916,754.50 14	\$739,000.00 6	\$6,591,758.60	3 \$8,900,517.00 5	260	\$51,505,457.27	260	4	1,052,773.00 6	0	\$0.00 0	8	\$10,642,100.00 139	1	\$1,848,000.00 14	2	\$7,537,500.00 75	185	\$4,227,143.23 29	\$407,850.00	494	562	\$116,194,068.84
2005	\$12,221,000.00 5	\$4,754,800.00 32	\$15,569,701.00 19	\$2,110,245.00 12	\$26,847,000.00	2 \$1,485,500.00 4	262	\$40,347,884.00	262	1	2,288,000.00 22	0	\$0.00 0	5	\$10,967,000.00 158	3	\$4,480,000.00 62	0	\$0.00 0	129	\$1,210,745.00 31	\$252,902.00	504	505	\$122,534,777.00
2004	\$10,203,005.00 19	\$3,015,208.05 43	\$7,521,914.00 17	\$756,775.00 7	\$275,000.00	1 \$676,100.00 3	264	\$35,503,300.00	264	0	0.00 0	0	\$0.00 0	2	\$10,800,000.00 98	0	\$0.00 0	1	\$1,800,000.00 36	96	\$1,078,050.00 33	\$326,308.00	398	486	\$71,955,660.05
2003	\$7,177,500.00 10	\$6,229,928.00 38	\$1,095,525.00 7	\$65,155.32 9	\$0.00		197	\$23,615,800.00	197	0	0.00 0	2	\$110,000.00 2	0	\$0.00 0	0	\$0.00 0	0	\$0.00 0	78	\$1,036,150.00 25	\$182,800.00	199	371	\$39,626,345.32
2002	\$3,976,045.00 8	\$2,479,850.00 51	\$2,165,950.00 6	\$841,607.00 12	\$0.00		286	\$32,760,400.00	286	0	0.00 0	14	\$770,000.00 14	0	\$0.00 0	3	\$737,000.00 8	0	\$0.00 0	101	\$843,523.77 19	\$127,000.00	308	503	\$45,085,863.77
2001	\$4,156,000.00 9	\$1,155,220.00 23	\$3,093,119.00 17	\$2,734,000.00 10	\$0.00		183	\$20,842,475.00	183	0	0.00 0	2	\$110,000.00 2	1	\$1,500,000.00 24	3	\$890,000.00 12	0	\$0.00 0	97	\$931,896.46 28	\$199,601.00	221	379	\$42,822,997.46
2000	\$2,819,200.00 9	\$6,198,902.00 28	\$2,812,800.00 12	\$1,247,700.00 15	\$15,769,100.00	2 \$0.00 0	140	\$15,975,396.45	140	0	0.00 0	2	\$166,550.00 2	0	\$0.00 0	1	\$234,000.00 3	0	\$0.00 0	65	\$1,123,725.00 26	\$244,100.00	145	300	\$46,591,473.45
1999	\$11,471,000.00 16	\$873,600.00 18	\$3,615,474.00 8	\$600,000.00 4	\$10,240,159.00	9 \$1,361,000.00 4	99	\$11,624,500.00	99	0	0.00 0	5	\$250,000.00 5	0	\$0.00 0	3	\$1,148,000.00 16	0	\$0.00 0	36	\$1,283,600.00 29	\$262,800.00	120	231	\$42,730,133.00
1998	\$425,000.00 5	\$1,791,400.00 22	\$2,820,000.00 10	\$1,459,000.00 10	\$0.00	0 \$2,848,000.00 3	125	\$14,110,150.00	125	0	0.00 0	0	\$0.00 0	1	\$100,000.00 18	3	\$1,653,700.00 24	0	\$0.00 0	33	\$1,330,300.00 34	\$222,900.00	167	246	\$26,760,450.00

## Permit Totals By Month

Month	2020 Prts	ts	2019	Prts	2018 Prts	20	17 Prts	2016	Prts.	2015 Prts.	2014	Prts.	2013	Prts.	2012 Prts.	2011	Prts.	2010	Prts.	2009	Prts.	2008	Prts.	2007	Prts.	2006	Prts.	2005	Prts.
January	\$171,661.00	0	\$1,294,000.00	13	\$605,000.00 13	\$1,32	21,500.00 13	\$7,054,802.0	00 47	\$15,727,107.00 45	\$9,641,967.00	34	\$16,571,322.00	34	\$9,843,782.00 41	\$4,007,442.00	17	\$2,921,689.00	22	\$509,660.00	16	\$1,162,790.00	21	\$8,455,848.36	41	\$3,302,200.00	32	\$22,711,300.00	25
February	\$1,536,500.00	1 :	\$1,705,000.00	7	\$1,572,500.00 12	\$2,29	96,675.00 13	\$2,728,153.0	00 15	\$16,134,693.00 34	\$3,106,405.00	22	\$20,277,942.00	35	\$5,921,349.00 39	\$5,177,519.00	42	\$4,503,110.00	37	\$1,450,620.00	11	\$3,211,995.00	26	\$6,705,420.00	38	\$8,850,180.00	30	\$18,045.00	27
March	\$47,600.00	0	\$3,541,000.00	11	\$1,631,900.00 12	\$1,68	89,285.00 19	\$3,046,202.0	00 8	\$12,368,760.00 37	\$17,896,506.00	46	\$15,129,704.00	40	\$11,019,339.00 34	\$11,659,028.00	49	\$8,633,282.00	33	\$2,639,636.00	19	\$6,410,843.00	35	\$9,120,486.00	55	\$3,950,100.00	33	\$2,323,500.00	43
April	\$576,000.00	0	\$1,654,954.00	22	\$1,989,447.00 11	\$4,52	21,500.00 22	\$2,747,500.0	00 18	\$5,461,624.00 28	\$25,769,358.00	53	\$15,550,111.00	60	\$16,831,382.00 73	\$6,640,399.00	52	\$24,404,756.00	43	\$5,489,602.00	47	\$8,647,580.00	66	\$25,656,149.00	83	\$10,079,956.23	63	\$5,512,500.00	56
May	\$760,250.00	1 :	\$1,375,247.29	18	\$2,026,966.00 17	\$3,30	05,210.00 26	\$4,711,860.0	00 31	\$12,184,500.00 31	\$11,479,051.00	41	\$14,441,694.00	68	\$12,923,566.00 65	\$13,135,221.00	66	\$8,517,814.00	61	\$4,793,090.00	32	\$14,069,415.00	63	\$9,668,142.27	84	\$7,296,800.00	56	\$1,958,820.00	48
June	\$121,500.00	0	\$2,949,773.50	16	\$2,932,000.00 31	\$2,17	70,550.00 24	\$4,775,267.0	00 31	\$9,508,843.00 43	\$20,398,817.50	72	\$15,262,102.00	42	\$25,485,962.00 47	\$62,468,338.00	76	\$9,298,207.00	75	\$4,250,770.00	67	\$13,385,210.00	59	\$7,381,325.90	73	\$10,943,428.50	44	\$14,557,122.00	41
July	\$2,779,313.00	0	\$969,100.00	13	\$3,133,560.00 25	\$4,41	19,898.15 28	\$2,990,988.0	00 35	\$6,116,643.00 40	\$16,013,180.00	100	\$10,046,012.00	68	\$17,070,081.00 57	\$5,852,708.00	55	\$6,836,736.00	53	\$2,340,212.00	35	\$11,746,544.00	53	\$12,571,670.91	72	\$6,858,905.45	45	\$12,652,400.00	50
August	\$8,269,920.00	0	\$1,709,000.00	16	\$2,627,995.00 22	\$5,40	08,500.00 30	\$1,951,484.0	00 14	\$4,383,270.61 20	\$18,386,649.00	58	\$37,981,877.00	53	\$10,762,224.00 64	\$35,815,628.00	58	\$5,220,969.00	66	\$7,162,783.00	38	\$3,266,984.73	44	\$7,362,423.13	69	\$13,017,222.00	74	\$1,226,200.00	62
September	\$2,292,750.00	1 :	\$1,576,000.00	13	\$1,173,338.00 14	\$2,30	02,500.00 13	\$1,936,700.0	00 16	\$9,521,830.00 34	\$11,913,016.00	54	\$13,713,157.00	50	\$11,955,703.00 44	\$10,097,418.00	55	\$6,262,429.00	52	\$3,308,198.00	38	\$5,195,970.00	42	\$9,688,940.00	46	\$4,998,629.79	41	\$6,954,200.00	61
October	\$538,100.00	0	\$3,374,500.00	8	\$2,459,700.00 15	\$1,65	59,000.00 9	\$3,587,500.0	00 22	\$10,116,071.00 27	\$20,114,972.00	62	\$7,560,858.87	56	\$25,547,142.00 41	\$10,614,332.00	45	\$26,536,985.00	42	\$10,417,382.00	46	\$5,031,700.00	34	\$4,900,617.86	54	\$10,550,303.00	52	\$1,602,959.00	38
November	\$917,300.00	0	\$1,261,776.00	6	\$3,537,500.00 12		84,500.00 9	\$659,900.0	00 11	\$15,894,530.00 20	\$12,644,458.00	33	\$14,159,143.00	43	\$35,860,820.00 46	\$9,364,805.00	34	\$6,424,861.00	44	\$3,316,327.00	26	\$5,391,130.00	39	\$10,364,620.00	35	\$19,402,838.86	55	\$9,295,245.00	27
December	\$4,068,983.00	1 :	\$3,743,000.00	0	\$1,400,500.00 10	\$10,05	53,500.00 6	\$594,400.0	00 9	\$1,852,553.00 16	\$5,370,500.00	24	\$7,715,239.42	36	\$5,550,784.00 32	\$5,492,734.00	29	\$2,903,377.00	18	\$2,042,123.00	16	\$18,535,391.00	20	\$2,752,720.00	17	\$5,697,483.00	30	\$2,130,590.00	22
Totals	\$22,079,877.00	4 \$	\$25,153,350.79	143	\$ 25,090,406.00 194	\$ 40,73	2,618.15 212	\$36,784,756.00	257 \$	\$119,270,424.61 375	\$172,734,879.50	599	\$188,409,162.29	585	\$188,772,134.00 583	\$180,325,572.00	578	\$112,466,225.00	546	\$47,722,412.00	391	\$96,057,560.73	502	\$ 114,630,370.43	667	\$104,948,046.83	555	\$80,942,881.00	500

#### Quick Reference

Development	Permits	Value \$	Dwelling Units
Single Detached Dwelling	24	\$7,363,383.00	24
Semi-Detached Dwellings	0	\$0.00	0
Mobile Homes	0	\$0.00	0
Row/Townhouses	1	\$560,000.00	4
Apartments	0	\$0.00	0
Residential Improvements	83	\$1,113,024.00	N/A
Garages	9	\$146,000.00	N/A
New Commercial	4	\$3,585,000.00	N/A
Commercial Improvements	20	\$4,577,330.00	N/A
New Industrial	2	\$3,900,000.00	N/A
Industrial Improvements	0	\$0.00	N/A
New Institutional	0	\$0.00	N/A
Insitutional Improvements	6	\$835,140.00	N/A

Month	1998	Prts.	1999	Prts.	2000	Prts.	2001	Prts.	2002	Prts.		2003	Prts.	ı	2004
	\$1.911.500.00	16	\$1.584.000.00	12	\$1.686.183.00	44	\$1.768.500.00	19	\$3.080.500.00	40	-	\$1.401.500.00	16	ı	\$1,408,300
uary	. ,. ,		. , ,		. ,,	14	. , ,		, ,		L	. , . ,			
ruary	\$2,391,050.00	22	\$1,504,000.00	13	\$770,000.00	11	\$4,469,852.00	18	\$3,136,650.00	33	L	\$893,947.00	11		\$1,564,908
ch	\$1,058,500.00	16	\$1,259,800.00	14	\$2,099,000.00	20	\$2,366,000.00	21	\$2,553,700.00	34		\$5,252,000.00	22		\$3,112,700
I	\$1,815,000.00	22	\$5,002,600.00	17	\$3,472,800.00	30	\$3,593,204.46	32	\$5,208,986.00	45		\$2,968,651.32	31		\$5,338,00
	\$2,017,200.00	27	\$6,237,800.00	24	\$13,686,183.00	47	\$8,421,045.00	77	\$4,052,540.00	56		\$2,081,840.00	35	ı	\$6,258,458
9	\$3,637,000.00	28	\$7,620,759.00	24	\$2,454,275.00	21	\$3,449,629.00	33	\$4,276,154.77	53		\$5,346,800.00	43	ı [	\$5,040,200
	\$2,729,900.00	27	\$1,174,000.00	15	\$6,082,294.00	38	\$3,980,900.00	40	\$6,042,896.00	62		\$4,030,500.00	42	ı	\$8,690,150
ust	\$3,195,200.00	25	\$1,365,300.00	19	\$2,732,287.00	34	\$3,616,300.00	42	\$5,817,987.00	54		\$2,401,003.00	32	ı [	\$8,513,79
tember	\$1,189,800.00	17	\$4,910,274.00	30	\$3,275,400.00	29	\$3,702,894.00	29	\$3,158,100.00	41		\$4,201,125.00	38	ı [	\$6,093,055
ber	\$3,310,100.00	19	\$2,706,500.00	15	\$7,946,976.00	26	\$2,338,856.00	30	\$3,746,800.00	41		\$4,078,700.00	44	ı	\$5,111,300
ember	\$1,613,200.00	13	\$7,610,600.00	30	\$1,234,000.00	15	\$1,629,986.00	18	\$920,500.00	13		\$5,165,861.00	28	ı [	\$13,504,140
ember	\$1,372,000.00	13	\$2,125,500.00	20	\$1,680,108.45	15	\$1,658,380.00	20	\$2,757,500.00	28		\$2,269,564.00	25	ı	\$6,866,90
Totals	\$26,240,450.00	245	\$43,101,133.00	233	\$47,119,506.45	300	\$40,995,546.46	379	\$44,752,313.77	500		\$40,091,491.32	367	ı	\$71,501,910.0

## 2020 ALBERTA VS. SASKATCHEWAN PERMIT TOTALS

## **Alberta**

	Resid	dential						Prt	Commercial \$	Prt	Industrial \$	Prt	Institutional \$
	Prt	New Dwelling \$	#	Prt	Improvement \$	Prt	Garage \$	FIL	Commercial \$	FIL	เกินนรถาสา จ	FIL	iristitutioriai φ
January	0	\$0.00	0	6	\$72,000.00	0	\$0.00	1	\$90,000.00	0	\$0.00	0	\$0.00
February	2	\$524,000.00	2	2	\$12,500.00	0	\$0.00	0	\$0.00	0	\$0.00	0	\$0.00
March	0	\$0.00	0	3	\$47,600.00	0	\$0.00	0	\$0.00	0	\$0.00	0	\$0.00
April	1	\$375,000.00	1	2	\$11,000.00	0	\$0.00	3	\$190,000.00	0	\$0.00	0	\$0.00
May	1	\$270,000.00	1	8	\$51,800.00	1	\$8,000.00	0	\$0.00	0	\$0.00	0	\$0.00
June	0	\$0.00	0	6	\$47,000.00	0	\$0.00	2	\$23,800.00	0	\$0.00	2	\$23,000.00
July	4	\$1,698,000.00	4	19	\$291,313.00	0	\$0.00	0	\$0.00	0	\$0.00		\$0.00
August	4	\$1,252,000.00	4	3	\$11,200.00	0	\$0.00	2	\$208,580.00	1	\$2,000,000.00	1	\$100,540.00
September	2	\$435,000.00	2	2	\$65,000.00	0	\$0.00	3	\$980,000.00	0	\$0.00	0	\$0.00
October	1	\$350,000.00	1	1	\$10,000.00	2	\$37,000.00	1	\$100,000.00	0	\$0.00	0	\$0.00
November	1	\$300,000.00	1	8	\$193,300.00	1	\$25,000.00	1	\$70,000.00	0	\$0.00	0	\$0.00
December	0	\$0.00	0	0	\$0.00	0	\$0.00	0	\$0.00	0	\$0.00	0	\$0.00
									•				
Total	16	\$5,204,000.00	16	60	\$812,713.00	4	\$70,000.00	13	\$1,662,380.00	1	\$2,000,000.00	3	\$123,540.00

Total Permits										
Permits	Value \$	Dwellings								
7	\$162,000.00	0								
4	\$536,500.00	2								
3	\$47,600.00	0								
6	\$576,000.00	1								
10	\$329,800.00	1								
10	\$93,800.00	0								
23	\$1,989,313.00	4								
11	\$3,572,320.00	4								
7	\$1,480,000.00	2								
5	\$497,000.00	1								
11	\$588,300.00	1								
0	\$0.00									
		•								
97	\$9.872.633.00	16								

% of Total Permits	71.32%	54.81%	59.26%
--------------------	--------	--------	--------

# Saskatchewan

December
----------

	D	1 4: - 1											
		dential		,	,			Prt	Commercial \$	Prt	Industrial \$	Prt	Institutional \$
	Prt	New Dwelling \$	#	Prt	Improvement \$	Prt	Garage \$		σοπιποτοιαι φ		πισαστιαί ψ		ποιταιιστίαι φ
anuary	0	\$0.00	0	2	\$9,661.00	0	\$0.00	0	\$0.00	0	\$0.00	0	\$0.00
ebruary	1	\$200,000.00	1	0	\$0.00	0	\$0.00	2	\$800,000.00	0	\$0.00	0	\$0.00
arch	0	\$0.00	0	0	\$0.00	0	\$0.00	0	\$0.00	0	\$0.00	0	\$0.00
pril	0	\$0.00	0	0	\$0.00	0	\$0.00	0	\$0.00	0	\$0.00	0	\$0.00
ay	0	\$0.00	0	0	\$0.00	0	\$0.00	2	\$430,450.00	0	\$0.00	0	\$0.00
ıne	0	\$0.00	0	3	\$4,700.00	2	\$23,000.00	0	\$0.00	0	\$0.00	0	\$0.00
uly	3	\$775,000.00	3	2	\$8,000.00	0	\$0.00	0	\$0.00	0	\$0.00	1	\$7,000.00
ugust	1	\$560,000.00	4	3	\$113,000.00	0	\$0.00	2	\$2,005,000.00	1	\$1,900,000.00	1	\$119,600.00
eptember	2	\$590,000.00	2	2	\$7,750.00	2	\$42,000.00	1	\$173,000.00	0	\$0.00	0	\$0.00
ctober	0	\$0.00	0	3	\$41,100.00	0	\$0.00	0	\$0.00	0	\$0.00	0	\$0.00
ovember	1	\$313,000.00	1	1	\$5,000.00	1	\$11,000.00	0	\$0.00	0	\$0.00	0	\$0.00
ecember	0	\$0.00	0	0	\$0.00	0	\$0.00	0	\$0.00	0	\$0.00	0	\$0.00
									•				•
otal	8	\$2,438,000.00	11	16	\$189,211.00	5	\$76,000.00	7	\$3,408,450.00	1	\$1,900,000.00	2	\$126,600.00

Total Permi	ts	
Permits	Value \$	Dwellings
2	\$9,661.00	0
3	\$1,000,000.00	1
0	\$0.00	0
0	\$0.00	0
2	\$430,450.00	0
5	\$27,700.00	0
6	\$790,000.00	3
8	\$4,697,600.00	4
7	\$812,750.00	2
3	\$41,100.00	0
3	\$329,000.00	1
0	\$0.00	0
39	\$8,138,261.00	11

% of Total Permits	28.68%	45.19%	40.74%

## **Monthly Totals**

	Prts	Value \$	Dwell
		ναιαο φ	#
January	9	\$171,661.00	0
February	7	\$1,536,500.00	3
March	3	\$47,600.00	0
April	6	\$576,000.00	1
May	12	\$760,250.00	1
June	15	\$121,500.00	0
July	29	\$2,779,313.00	7
August	19	\$8,269,920.00	8
September	14	\$2,292,750.00	4
October	8	\$538,100.00	1
November	14	\$917,300.00	2
December	0	\$0.00	0

Year To Date 136 \$18,010,894.00 27





Permits issued

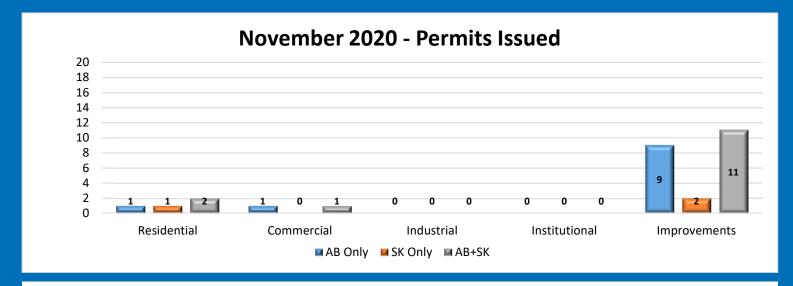
In November

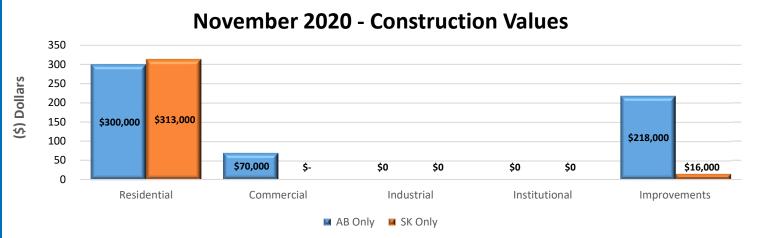


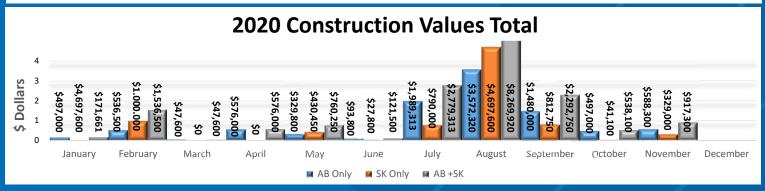
November Construction Value



New Dwellings in November







Year	2016	2017	2018	2019	2020
# of Permits	257	212	194	151	136
<b>Consturction Value</b>	\$36,784,756	\$40,732,618	\$25,090,406	\$25,153,350	\$16,555,494
# of New Dwellings	58	63	38	40	27

November 2020 - Permits Issued					
Permit Number	Project Information	Type of Work	Construction Value Total	Construction Location	Lot/Block/Plan
AB					
LYDB014020LD	Residential	Deck	\$1,800.00	5519 51 Street	11 47 853HW
LYDB014120LD	Residential	Deck	\$1,500.00	3107 66 Avenue Court	25 16 022 4387
LYDB013220LD	Residential	Deck	\$4,000.00	7304 40 Street	19 30 092 1781
LYDB013420LD	Residential	Basement Development	\$30,000.00	7108 40 Street	6 30 092 1781
LYDB013920LD	Residential	Basement Development	\$6,000.00	1308 55 Avenue	5 57A 152 3564
LYDB014320LD	Residential	Basement Development	\$10,000.00	2107 53 Avenue	44 55 062 6249
LYDB013820LD	Residential	Addition	\$15,000.00	2726 57A Avenue	61,62 40 852 2232
LYDB011320LD	Residential	Addition	\$125,000.00	5107 56B Street	1 58 5227 HW
	8	AB TOTAL	\$193,300.00		
LYDB011520LD	Residential	Garage	\$25,000.00	5107 56B Street	1 58 5227 HW
	1	AB TOTAL	\$25,000.00		
LYDB013720LD	Commercial	Leasehold Improvements	\$70,000.00	1b, 5405 44 Street	33,8,182-0738
	1	AB TOTAL	\$70,000.00		
LYDB013620LD	Residential	New Construction	\$300,000.00	1404 59B Avenue	34 15 172 2062
	1	AB TOTAL	\$300,000.00		
	11	AB TOTAL	\$588,300.00		
SK					
LYDB013520LD	Residential	New Construction	\$313,000.00	4611 16 Street	34 9 102203301
	1	SK TOTAL	\$313,000.00		
LYDB002120LD	Residential	Deck	\$5,000.00	1316 47 Avenue Close	8 13 102176681
	1	SK TOTAL	\$5,000.00		
LYDB013120LD	Multi Family	Garage	\$11,000.00	4720 32 Street	93 2 75B06497
	1	SK TOTAL	\$11,000.00		
	3	SK TOTAL	\$329,000.00		

14	SK TOTAL	\$329,000.00	3 SK PERMITs
PERMITS	AB TOTAL	\$588,300.00	11 AB PERMITS
ISSUED	AB + SK TOTAL	\$917,300.00	