City of Lloydminster 2022 Building Statistics

Year To Date

Teal TO	Duit																																	
	Commercial				Industrial			Institutiona	al			R	esidential																				Pen	rmit Total
Month	New	Prt.	Improvemen	nt Prt.	New	Prt.	Improvement Prt.	New	Prt.	Improver	nent Prt.	Prt.	New Single Det.	#	Prt.	Semi-Detached/ Duplex	#	Prt.	Mobile Home	#	Prt.	New Apartment	1 #	Prt.	New Rowhouse #	Prt.	New Townhouse #	Prt.	Improvement	Prt.	Garage	# of Dwellings	Prts.	Value (\$)
January	\$80,000.00	1	\$83,600.00	2	\$381,000.00	1	\$14,000.00 1	\$0.00	0	\$0.00	0 (2	\$560,000.00	2	0	\$0.00	0	0	\$0.00	0	0	\$0.00	0	0	\$0.00 C	0	\$0.00 0	2	\$49,000.00	0	\$0.00	2	9	\$1,167,600.00
February	\$0.00	0	\$841,730.00) 4	\$0.00	0	\$0.00 0	\$0.00	0	\$0.00	0 1	1	\$480,000.00	1	0	\$0.00	0	0	\$0.00	0	0	\$0.00	0	0	\$0.00 C	0	\$0.00 0	2	\$25,000.00	0	\$0.00	1	7	\$1,346,730.00
March	\$0.00	0	\$853,999.00) 3	\$0.00	0	\$0.00 0	\$0.00	0	\$0.00	0 L	3	\$1,380,000.00	3	0	\$0.00	0	0	\$0.00	0	0	\$0.00	0	0	\$0.00 C	0	\$0.00 0	0	\$5,000.00	2	\$0.00	3	8	\$2,238,999.00
April	\$0.00	0	\$525,000.00) 4	\$0.00	0	\$0.00 0	\$0.00	0	\$26,000,0	00.00 1	3	\$1,066,346.00	3	0	\$0.00	0	0	\$0.00	0	0	\$0.00	0	0	\$0.00 0	0	\$0.00 0	9	\$88,300.00	2 \$	\$55,000.00	3	19	\$27,734,646.00
May	\$0.00	0	\$0.00	0	\$0.00	0	\$0.00 0	\$0.00	0	\$0.00	1 O	0	\$0.00	0	0	\$0.00	0	0	\$0.00	0	0	\$0.00	0	0	\$0.00 0	0	\$0.00 0	0	\$0.00	0	\$0.00	0	0	\$0.00
June	\$0.00	0	\$0.00	0	\$0.00	0	\$0.00 0	\$0.00	0	\$0.00	0 L	0	\$0.00	0	0	\$0.00	0	0	\$0.00	0	0	\$0.00	0	0	\$0.00 C	0	\$0.00 0	0	\$0.00	0	\$0.00	0	0	\$0.00
July	\$0.00	0	\$0.00	0	\$0.00	0	\$0.00 0	\$0.00	0	\$0.00	0 1	0	\$0.00	0	0	\$0.00	0	0	\$0.00	0	0	\$0.00	0	0	\$0.00 0	0	\$0.00 0	0	\$0.00	0	\$0.00	0	0	\$0.00
August	\$0.00	0	\$0.00	0	\$0.00	0	\$0.00 0	\$0.00	0	\$0.00	0 1	0	\$0.00	0	0	\$0.00	0	0	\$0.00	0	0	\$0.00	0	0	\$0.00 0	0	\$0.00 0	0	\$0.00	0	\$0.00	0	0	\$0.00
September	\$0.00	0	\$0.00	0	\$0.00	0	\$0.00 0	\$0.00	0	\$0.00	0 1	0	\$0.00	0	0	\$0.00	0	0	\$0.00	0	0	\$0.00	0	0	\$0.00 C	0	\$0.00 0	0	\$0.00	0	\$0.00	0	0	\$0.00
October	\$0.00	0	\$0.00	0	\$0.00	0	\$0.00 0	\$0.00	0	\$0.00	0 1	0	\$0.00	0	0	\$0.00	0	0	\$0.00	0	0	\$0.00	0	0	\$0.00 0	0	\$0.00 0	0	\$0.00	0	\$0.00	0	0	\$0.00
November	\$0.00	0	\$0.00	0	\$0.00	0	\$0.00 0	\$0.00	0	\$0.00	0 1	0	\$0.00	0	0	\$0.00	0	0	\$0.00	0	0	\$0.00	0	0	\$0.00 0	0	\$0.00 0	0	\$0.00	0	\$0.00	0	0	\$0.00
December	\$0.00	0	\$0.00	0	\$0.00	0	\$0.00 0	\$0.00	0	\$0.00	0 (0	\$0.00	0	0	\$0.00	0	0	\$0.00	0	0	\$0.00	0	0	\$0.00 C	0	\$0.00 0	0	\$0.00	0	\$0.00	0	0	\$0.00
	\$80,000.00	1	\$0.00	13	\$381,000.00	1	\$14,000.00 1	\$0.00	0	\$26,000,0	.00.00 1	9	\$3,486,346.00	9	0	\$0.00	0	0	\$0.00	0	0	\$0.00	0	0	\$0.00 0	0	\$0.00 0	13	\$167,300.00	4 \$	\$55,000.00	9	43	\$32,487,975.00

Year To Year Totals

Yea	-	Commercial			Industrial			Institu	utional				R	esidential																				Perr	mit Total
rea	· -	New F	rt. Improvement	Prt.	New	Prt. Im	provement	Prt. Ne	ew	Prt. II	nprovement	Prt.	Prt.	New Single Det.	#	Prt.	Semi-Detached	#	Prt.	Mobile Home	#	Prt.	New Apartment	#	Prt.	New Rowhouse	# Prt.	New Townhouse	#	Prt.	Improvement Prt.	Garage	# of Dwellings	Prts.	Value (\$)
202	2	\$80,000.00	1 \$0.00	13	\$381,000.00	1 \$1	14,000.00	1 \$0.	.00	0 \$2	6,000,000.00	1	9	\$3,486,346.00	9	0	\$0.00	0	0	\$0.00	0	0	\$0.00	0	0	\$0.00	0 0	\$0.00	0	13	\$167,300.00 4	\$55,000.00	9	43	\$32,487,975.00
202	1 :	\$12,905,000.00	3 \$12,883,594.00	73	\$4,311,394.00	2 \$4,7	735,000.00	5 \$7,100,	,000.00	1 \$1	6,011,080.00	4	28	\$11,234,000.00	30	1	\$430,000.00	2	0	\$0.00	0	0	\$0.00	0	0	\$0.00	0 0	\$0.00	0	52	\$1,873,622.00 20	\$150,000.00	32	189	\$71,633,690.00
202	0	\$3,585,000.00	4 \$4,577,330.00	20	\$3,900,000.00	2	\$0.00	0 \$0.	.00	0 \$	835,140.00	6	24	\$7,363,383.00	24	0	\$0.00	0	0	\$0.00	0	0	\$0.00	0	1	\$560,000.00	4 0	\$0.00	0	83	\$1,113,024.00 9	\$146,000.00	28	149	\$22,079,877.00
201	9	\$5,875,273.50	4 \$5,461,401.29	31	\$1,900,000.00	2 \$8	88,000.00	3 \$0.	.00	0 \$,992,500.00	6	18	\$5,688,500.00	18	0	\$0.00	0	0	\$0.00	0	0	\$0.00	0	5	\$3,023,276.00	16 0	\$0.00	0	80	\$1,049,400.00 2	\$75,000.00	40	143	\$25,153,350.79
201	8	\$2,523,795.00	5 \$6,099,045.00	42	\$0.00	0 \$8	87,000.00	3 \$0.	.00	0 \$,825,866.00	8	38	\$12,041,000.00	38	0	\$0.00	0	0	\$0.00	0	0	\$0.00	0	0	\$0.00	0 0	\$0.00	0	94	\$1,616,700.00 4	\$97,000.00	38	194	\$25,090,406.00
201	7	\$10,848,000.00	5 \$6,812,660.00	46	\$1,650,000.00	2 \$4	76,098.15	5 \$674,0	000.00	1 \$	760,000.00	2	51	\$16,321,900.00	51	0	\$0.00	0	0	\$0.00	0	0	\$0.00	0	0	\$1,545,000.00	8 1	\$465,000.00	4	89	\$1,020,460.00 6	\$121,500.00	63	212	\$40,732,618.15
201	6	\$4,858,293.00	7 \$5,687,433.00	35	\$2,400,000.00	5 \$3	84,000.00	5 \$0.	.00	0 \$4	,580,000.00	3	51	\$16,125,057.00	51	0	\$0.00	0	1	\$85,000.00	1	0	\$0.00	0	1	\$860,000.00	6 0	\$0.00	0	141	\$1,629,521.00 8	\$175,452.00	58	257	\$36,784,756.00
201	5 !	\$36,380,121.00	\$12,764,942.00	50	\$9,579,783.00	7 \$4	50,030.00	3 \$0.	.00	0 \$1	4,492,183.00	6	107	\$36,733,668.00	107	0	\$0.00		0	\$0.00	0	0	\$0.00	0	1	\$1,000,000.00	9 2	\$1,200,000.00	8	172	\$6,414,697.61 12	\$255,000.00	124	375	\$119,270,424.61
201	4 :	\$36,105,414.00	17 \$8,760,278.00	37	\$19,218,290.50	11 \$1,2	217,000.00	3 \$90,0	00.00	1 \$3	,294,000.00	4	254	\$68,331,474.00	245	0	\$0.00	0	3	\$372,000.00	3	6	\$25,358,000.00	300	2	\$1,400,000.00	16 9	\$4,137,218.00	36	217	\$4,247,205.00 44	\$204,000.00	600	599	\$172,734,879.50
201	3 :	\$56,345,014.42	15 \$16,718,307.00	52	\$21,371,379.00	17 \$2,9	985,404.00	10 \$9,000,	,000.00	1 \$	657,651.00	7	241	\$64,885,874.00	245	0	\$0.00	0	3	\$404,000.00	3	0	\$0.00	0	28	\$13,756,506.00	132 1	\$600,367.00	4	199	\$1,440,943.87 11	\$243,716.00	384	585	\$188,409,162.29
201	2 :	\$10,380,900.00	11 \$6,739,590.00	44	\$13,130,000.00	15 \$7,4	473,610.00	14 \$45,981	1,995.00	7 \$,331,847.00	7	253	\$65,842,990.00	253	0	\$0.00	0	8	\$800,000.00	8	5	\$21,400,000.00	206	24	\$13,504,107.00	115 1	\$524,077.00	4	182	\$1,377,717.00 12	\$285,301.00	586	583	\$188,772,134.00
201	1 :	\$11,167,059.00	17 \$7,150,574.00	42	\$25,931,706.00	27 \$5	21,500.00	4 \$57,541	1,220.00	10 \$1	,210,229.00	6	234	\$59,614,276.00	234	0	\$0.00	0	8	\$1,004,151.00	8	1	\$4,095,000.00	63	6	\$6,822,325.00	50 3	\$3,643,000.00	18	198	\$1,314,344.00 22	\$310,188.00	373	578	\$180,325,572.00
201) :	\$26,663,773.00	10 \$6,615,408.00	56	\$19,983,378.00	9 \$1,0	068,065.00	6 \$118,0	000.00	3 \$6	6,230,023.00	12	180	\$44,756,679.00	180	1	\$435,000.00	2	5	\$641,630.00	5	0	\$0.00	0	1	\$965,000.00	5 3	\$2,684,775.00	27	238	\$2,016,103.00 22	\$286,381.00	219	546	\$112,464,215.00
200	9	\$6,953,000.00	6 \$12,225,290.00	31	\$975,000.00	1 \$1,1	163,500.00	6 \$1,363,	,000.00	2 \$	110,800.00	4	81	\$18,016,975.00	81	0	\$0.00	0	6	\$660,000.00	6	1	\$3,600,000.00	24	0	\$0.00	0 1	\$471,590.00	3	230	\$1,832,793.00 24	\$366,355.00	114	393	\$47,738,303.00
200	В	\$8,229,810.00	15 \$8,097,150.00	45	\$5,188,909.00	6 \$3	29,820.00	2 \$0.	.00	0 \$3	,857,184.00	9	142	\$33,657,028.73	142	0	\$0.00	0	1	\$131,000.00	1	5	\$24,822,011.00	181	3	\$1,901,920.00	14 2	\$7,355,260.00	42	267	\$2,408,840.00 5	\$76,620.00	380	502	\$96,055,552.73
200	7 :	\$21,023,000.00	13 \$13,405,450.00	45	\$5,330,000.00	9 \$4,6	698,100.00	10 \$0.	.00	0 \$2	,840,421.00	7	254	\$53,675,345.27	254	1	496,440.00	2	0	\$0.00	0	3	\$8,700,000.00	65	3	\$5,787,318.27	65 0	\$0.00	0	283	\$2,202,077.86 41	\$469,109.03	386	669	\$118,627,261.43
200	6	\$5,541,130.00	10 \$7,284,085.24	35	\$9,916,754.50	14 \$7	39,000.00	6 \$6,591,	,758.60	3 \$8	,900,517.00	5	260	\$51,505,457.27	260	4	1,052,773.00	6	0	\$0.00	0	8	\$10,642,100.00	139	1	\$1,848,000.00	14 2	\$7,537,500.00	75	185	\$4,227,143.23 29	\$407,850.00	494	562	\$116,194,068.84
200	5 !	\$12,221,000.00	5 \$4,754,800.00	32	\$15,569,701.00	19 \$2,1	110,245.00	12 \$26,847	7,000.00	2 \$,485,500.00	4	262	\$40,347,884.00	262	1	2,288,000.00	22	0	\$0.00	0	5	\$10,967,000.00	158	3	\$4,480,000.00	62 0	\$0.00	0	129	\$1,210,745.00 31	\$252,902.00	504	505	\$122,534,777.00
200	4 :	\$10,203,005.00	19 \$3,015,208.05	43	\$7,521,914.00	17 \$7	56,775.00	7 \$275,0	000.00	1 \$	676,100.00	3	264	\$35,503,300.00	264	0	0.00	0	0	\$0.00	0	2	\$10,800,000.00	98	0	\$0.00	0 1	\$1,800,000.00	36	96	\$1,078,050.00 33	\$326,308.00	398	486	\$71,955,660.05
200	3	\$7,177,500.00	10 \$6,229,928.00	38	\$1,095,525.00	7 \$6	65,155.32	9 \$0.	.00	0 \$	113,487.00	5	197	\$23,615,800.00	197	0	0.00	0	2	\$110,000.00	2	0	\$0.00	0	0	\$0.00	0 0	\$0.00	0	78	\$1,036,150.00 25	\$182,800.00	199	371	\$39,626,345.32
200	2	\$3,976,045.00	8 \$2,479,850.00	51	\$2,165,950.00	6 \$8	41,607.00	12 \$0.	.00	0 \$	384,488.00	3	286	\$32,760,400.00	286	0	0.00	0	14	\$770,000.00	14	0	\$0.00	0	3	\$737,000.00	8 0	\$0.00	0	101	\$843,523.77 19	\$127,000.00	308	503	\$45,085,863.77
200	1	\$4,156,000.00	9 \$1,155,220.00	23	\$3,093,119.00	17 \$2,7	734,000.00	10 \$0.	.00	0 \$,210,686.00	6	183	\$20,842,475.00	183	0	0.00	0	2	\$110,000.00	2	1	\$1,500,000.00	24	3	\$890,000.00	12 0	\$0.00	0	97	\$931,896.46 28	\$199,601.00	221	379	\$42,822,997.46
200	D	\$2,819,200.00	9 \$6,198,902.00	28	\$2,812,800.00	12 \$1,2	247,700.00	15 \$15,769	9,100.00	2	\$0.00	0	140	\$15,975,396.45	140	0	0.00	0	2	\$166,550.00	2	0	\$0.00	0	1	\$234,000.00	3 0	\$0.00	0	65	\$1,123,725.00 26	\$244,100.00	145	300	\$46,591,473.45
199	9 :	\$11,471,000.00	16 \$873,600.00	18	\$3,615,474.00	8 \$6	00,000.00	4 \$10,240	0,159.00	9 \$,361,000.00	4	99	\$11,624,500.00	99	0	0.00	0	5	\$250,000.00	5	0	\$0.00	0	3	\$1,148,000.00	16 0	\$0.00	0	36	\$1,283,600.00 29	\$262,800.00	120	231	\$42,730,133.00
199	8	\$425,000,00	5 \$1 791 400 00	22	\$2 820 000 00	10 \$14	459 000 00	10 \$0	00	0 \$2	848 000 00	3	125	\$14 110 150 00	125	0	0.00	0	0	\$0.00	0	1	\$100,000,00	18	3	\$1 653 700 00	24 0	\$0.00	0	33	\$1,330,300,00 34	\$222,900,00	167	246	\$26,760,450,00

Permit Totals By Month

				-		_				-								-										
Month	2022	Prts	2021	Prts	2020	Prts	2019	Prts	2018	Prts	2017	Prts	2016	Prts.	2015	Prts.	2014	Prts.	2013	Prts.	2012	Prts.	2011	Prts.	2010	Prts.	2009	Prts.
January	\$1,167,600.00	9	\$ 1,356,000.00	4	\$171,661.00	9	\$1,294,000.00	13	\$605,000.00	13	\$1,321,500.00	13	\$7,054,802.00	47	\$15,727,107.00	45	\$9,641,967.00	34	\$16,571,322.00	34	\$9,843,782.00	41	\$4,007,442.00	17	\$2,921,689.00	22	\$509,660.00	16
February	\$1,346,730.00	7	\$ 2,016,500.00	5	\$1,536,500.00	7	\$1,705,000.00	7	\$1,572,500.00	12	\$2,296,675.00	13	\$2,728,153.00	15	\$16,134,693.00	34	\$3,106,405.00	22	\$20,277,942.00	35	\$5,921,349.00	39	\$5,177,519.00	42	\$4,503,110.00	37	\$1,450,620.00	11
March	\$2,238,999.00	8	\$ 3,936,002.00	19	\$47,600.00	3	\$3,541,000.00	11	\$1,631,900.00	12	\$1,689,285.00	19	\$3,046,202.00	8	\$12,368,760.00	37	\$17,896,506.00	46	\$15,129,704.00	40	\$11,019,339.00	34	\$11,659,028.00	49	\$8,633,282.00	33	\$2,639,636.00	19
April	\$27,734,646.00	19	\$ 3,180,200.00	26	\$576,000.00	6	\$1,654,954.00	22	\$1,989,447.00	11	\$4,521,500.00	22	\$2,747,500.00	18	\$5,461,624.00	28	\$25,769,358.00	53	\$15,550,111.00	60	\$16,831,382.00	73	\$6,640,399.00	52	\$24,404,756.00	43	\$5,489,602.00	47
May	\$0.00	0	\$ 2,623,000.00	7	\$760,250.00	12	\$1,375,247.29	18	\$2,026,966.00	17	\$3,305,210.00	26	\$4,711,860.00	31	\$12,184,500.00	31	\$11,479,051.00	41	\$14,441,694.00	68	\$12,923,566.00	65	\$13,135,221.00	66	\$8,517,814.00	61	\$4,793,090.00	32
June	\$0.00	0	\$ 8,368,000.00	17	\$121,500.00	15	\$2,949,773.50	16	\$2,932,000.00	31	\$2,170,550.00	24	\$4,775,267.00	31	\$9,508,843.00	43	\$20,398,817.50	72	\$15,262,102.00	42	\$25,485,962.00	47	\$62,468,338.00	76	\$9,298,207.00	75	\$4,250,770.00	67
July	\$0.00	0	\$ 3,431,280.00	8	\$2,779,313.00	29	\$969,100.00	13	\$3,133,560.00	25	\$4,419,898.15	28	\$2,990,988.00	35	\$6,116,643.00	40	\$16,013,180.00	100	\$10,046,012.00	68	\$17,070,081.00	57	\$5,852,708.00	55	\$6,836,736.00	53	\$2,340,212.00	35
August	\$0.00	0	\$ 15,528,822.00	21	\$8,269,920.00	19	\$1,709,000.00	16	\$2,627,995.00	22	\$5,408,500.00	30	\$1,951,484.00	14	\$4,383,270.61	20	\$18,386,649.00	58	\$37,981,877.00	53	\$10,762,224.00	64	\$35,815,628.00	58	\$5,220,969.00	66	\$7,162,783.00	38
September	\$0.00	0	\$ 10,689,960.00	21	\$2,292,750.00	14	\$1,576,000.00	13	\$1,173,338.00	14	\$2,302,500.00	13	\$1,936,700.00	16	\$9,521,830.00	34	\$11,913,016.00	54	\$13,713,157.00	50	\$11,955,703.00	44	\$10,097,418.00	55	\$6,262,429.00	52	\$3,308,198.00	38
October	\$0.00	0	\$ 6,217,126.00	36	\$538,100.00	8	\$3,374,500.00	8	\$2,459,700.00	15	\$1,659,000.00	9	\$3,587,500.00	22	\$10,116,071.00	27	\$20,114,972.00	62	\$7,560,858.87	56	\$25,547,142.00	41	\$10,614,332.00	45	\$26,536,985.00	42	\$10,417,382.00	46
November	\$0.00	0	\$ 14,244,300.00	21	\$917,300.00	14	\$1,261,776.00	6	\$3,537,500.00	12	\$1,584,500.00	9	\$659,900.00	11	\$15,894,530.00	20	\$12,644,458.00	33	\$14,159,143.00	43	\$35,860,820.00	46	\$9,364,805.00	34	\$6,424,861.00	44	\$3,316,327.00	26
December	\$0.00	0	\$ 42,500.00	4	\$4,068,983.00	13	\$3,743,000.00	0	\$1,400,500.00	10	\$10,053,500.00	6	\$594,400.00	9	\$1,852,553.00	16	\$5,370,500.00	24	\$7,715,239.42	36	\$5,550,784.00	32	\$5,492,734.00	29	\$2,903,377.00	18	\$2,042,123.00	16
Totals	\$30,183,646.00	43	\$ 71,633,690.00	189	\$22,079,877.00	149	\$25,153,350.79	143	\$ 25,090,406.00	194	\$ 40,732,618.15	212	\$36,784,756.00	257	\$119,270,424.61	375	\$172,734,879.50	599	\$188,409,162.29	585	\$188,772,134.00	583	\$180,325,572.00	578	\$112,466,771.00	546	\$47,722,803.00	391

Quick Reference

Development	Permits	Value \$	Dwelling Units
Single Detached Dwelling	9	\$3,486,346.00	9
Semi-Detached Dwellings	0	\$0.00	0
Mobile Homes	0	\$0.00	0
Row/Townhouses	0	\$0.00	0
Apartments	0	\$0.00	0
Residential Improvements	13	\$167,300.00	N/A
Garages	4	\$55,000.00	N/A
New Commercial	1	\$80,000.00	N/A
Commercial Improvements	13	\$0.00	N/A
New Industrial	1	\$381,000.00	N/A
Industrial Improvements	1	\$14,000.00	N/A
New Institutional	0	\$0.00	N/A
Insitutional Improvements	1	\$26,000,000.00	N/A

Month	1998	Prts.	1999	Prts.
January	\$1,911,500.00	16	\$1,584,000.00	12
February	\$2,391,050.00	22	\$1,504,000.00	13
March	\$1,058,500.00	16	\$1,259,800.00	14
April	\$1,815,000.00	22	\$5,002,600.00	17
May	\$2,017,200.00	27	\$6,237,800.00	24
June	\$3,637,000.00	28	\$7,620,759.00	24
July	\$2,729,900.00	27	\$1,174,000.00	15
August	\$3,195,200.00	25	\$1,365,300.00	19
September	\$1,189,800.00	17	\$4,910,274.00	30
October	\$3,310,100.00	19	\$2,706,500.00	15
November	\$1,613,200.00	13	\$7,610,600.00	30
December	\$1,372,000.00	13	\$2,125,500.00	20
Totals	\$26,240,450.00	245	\$43,101,133,00	233

2000	Prts.	2001	Prts.	2002	Prts.	2003	Prts.	2004	Prts.
\$1.686.183.00	14	\$1.768.500.00	19	\$3.080.500.00	40	\$1.401.500.00	16	\$1.408.300.00	13
\$770,000.00	11	\$4,469,852.00	18	\$3,136,650.00	33	\$893,947.00	11	\$1,564,908.00	19
\$2,099,000.00	20	\$2,366,000.00	21	\$2,553,700.00	34	\$5,252,000.00	22	\$3,112,700.00	34
\$3,472,800.00	30	\$3,593,204.46	32	\$5,208,986.00	45	\$2,968,651.32	31	\$5,338,004.00	55
\$13,686,183.00	47	\$8,421,045.00	77	\$4,052,540.00	56	\$2,081,840.00	35	\$6,258,458.00	57
\$2,454,275.00	21	\$3,449,629.00	33	\$4,276,154.77	53	\$5,346,800.00	43	\$5,040,200.00	43
\$6,082,294.00	38	\$3,980,900.00	40	\$6,042,896.00	62	\$4,030,500.00	42	\$8,690,150.00	74
\$2,732,287.00	34	\$3,616,300.00	42	\$5,817,987.00	54	\$2,401,003.00	32	\$8,513,795.00	51
\$3,275,400.00	29	\$3,702,894.00	29	\$3,158,100.00	41	\$4,201,125.00	38	\$6,093,055.00	36
\$7,946,976.00	26	\$2,338,856.00	30	\$3,746,800.00	41	\$4,078,700.00	44	\$5,111,300.00	32
\$1,234,000.00	15	\$1,629,986.00	18	\$920,500.00	13	\$5,165,861.00	28	\$13,504,140.00	32
\$1,680,108.45	15	\$1,658,380.00	20	\$2,757,500.00	28	\$2,269,564.00	25	\$6,866,900.00	27
\$47,119,506.45	300	\$40,995,546,46	379	\$44,752,313,77	500	\$40.091.491.32	367	\$71,501,910.00	473

2008	Prts.	2007	Prts.	2006	Prts
\$1,162,790.00	21	\$8,455,848.36	41	\$3,302,200.00	32
\$3,211,995.00	26	\$6,705,420.00	38	\$8,850,180.00	30
\$6,410,843.00	35	\$9,120,486.00	55	\$3,950,100.00	33
\$8,647,580.00	66	\$25,656,149.00	83	\$10,079,956.23	63
\$14,069,415.00	63	\$9,668,142.27	84	\$7,296,800.00	56
\$13,385,210.00	59	\$7,381,325.90	73	\$10,943,428.50	44
\$11,746,544.00	53	\$12,571,670.91	72	\$6,858,905.45	45
\$3,266,984.73	44	\$7,362,423.13	69	\$13,017,222.00	74
\$5,195,970.00	42	\$9,688,940.00	46	\$4,998,629.79	41
\$5,031,700.00	34	\$4,900,617.86	54	\$10,550,303.00	52
\$5,391,130.00	39	\$10,364,620.00	35	\$19,402,838.86	55
\$18,535,391.00	20	\$2,752,720.00	17	\$5,697,483.00	30
\$96.058.062.73	502	\$ 114,631,037.43	667	\$104.948.046.83	555

2005	Prts.
\$22,711,300.00	25
\$18,045.00	27
\$2,323,500.00	43
\$5,512,500.00	56
\$1,958,820.00	48
\$14,557,122.00	41
\$12,652,400.00	50
\$1,226,200.00	62
\$6,954,200.00	61
\$1,602,959.00	38
\$9,295,245.00	27
\$2,130,590.00	22
\$80,942,881.00	500

Alberta

	Resi	dential						Prt	Commercial \$	Prt	Industrial \$	Prt	Institutional \$	1	Total Permit	s			Prts	Value \$	Dwell
	Prt	New Dwelling \$	#	Prt	Improvement \$	Prt	Garage \$	гц		FIL	industriai φ	FIL			Permits	Value \$	Dwellings		FILS	value ø	#
January	2	\$560,000.00	2	1	\$39,000.00	0	\$0.00	3	\$163,600.00	1	\$14,000.00	0	\$0.00		7	\$776,600.00	2	January	9	\$1,167,600.00) 2
February	1	\$480,000.00	1	1	\$10,000.00	0	\$0.00	4	\$841,730.00	0	\$0.00	0	\$0.00		6	\$1,331,730.00	1	February	7	\$1,346,730.00	ן 1
March	3	\$1,380,000.00	3	2	\$5,000.00	0	\$0.00	3	\$853,999.00	0	\$0.00	0	\$0.00		8	\$2,238,999.00	3	March	8	\$2,238,999.00) 3
April	3	\$1,066,346.00	3	7	\$78,000.00	1	\$35,000.00	4	\$525,000.00	0	\$0.00	1	\$26,000,000.00		16	\$27,704,346.00	3	April	19	\$27,734,646.00) 3
May	0	\$0.00	0	0	\$0.00	0	\$0.00	0	\$0.00	0	\$0.00	0	\$0.00		0	\$0.00	0	May	0	\$0.00	0 (
June	0	\$0.00	0	0	\$0.00	0	\$0.00	0	\$0.00	0	\$0.00	0	\$0.00		0	\$0.00	0	June	0	\$0.00	0 (
July	0	\$0.00	0	0	\$0.00	0	\$0.00	0	\$0.00	0	\$0.00	0	\$0.00		0	\$0.00	0	July	0	\$0.00	0 (
August	0	\$0.00	0	0	\$0.00	0	\$0.00	0	\$0.00	0	\$0.00	0	\$0.00		0	\$0.00	0	August	0	\$0.00	0 (
September	0	\$0.00	0	0	\$0.00	0	\$0.00	0	\$0.00	0	\$0.00	0	\$0.00		0	\$0.00	0	September	0	\$0.00	0 (
October	0	\$0.00	0	0	\$0.00	0	\$0.00	0	\$0.00	0	\$0.00	0	\$0.00		0	\$0.00	0	October	0	\$0.00	0 (
November	0	\$0.00	0	0	\$0.00	0	\$0.00	0	\$0.00	0	\$0.00	0	\$0.00		0	\$0.00	0	November	0	\$0.00	0 (
December	0	\$0.00	0	0	\$0.00	0	\$0.00	0	\$0.00	0	\$0.00	0	\$0.00	Ľ	0	\$0.00	0	December	0	\$0.00) 0
Total	9	\$3,486,346.00	9	11	\$132,000.00	1	\$35,000.00	14	\$2,384,329.00	1	\$14,000.00	1	\$26,000,000.00	-	37	\$32,051,675.00	9	Year To Date	43	\$32,487,975.00) 9

% of Total Permits 86.05% 98.66% 100.00%

Saskatchewan

	Resi	dential						Prt	Commercial \$	Prt	Industrial \$	Prt	Institutional \$	Total Permits		
	Prt	New Dwelling \$	#	Prt	Improvement \$	Prt	Garage \$	гц		гц	industrial φ	FIL		Permits	Value \$	Dwellings
January	0	\$0.00	0	1	\$10,000.00	0	\$0.00	0	\$0.00	1	\$381,000.00	0	\$0.00	2	\$391,000.00	0
February	0	\$0.00	0	1	\$15,000.00	0	\$0.00	0	\$0.00	0	\$0.00	0	\$0.00	1	\$15,000.00	0
March	0	\$0.00	0	0	\$0.00	0	\$0.00	0	\$0.00	0	\$0.00	0	\$0.00	0	\$0.00	0
April	0	\$0.00	0	2	\$10,300.00	1	\$20,000.00	0	\$0.00	0	\$0.00	0	\$0.00	3	\$30,300.00	0
May	0	\$0.00	0	0	\$0.00	0	\$0.00	0	\$0.00	0	\$0.00	0	\$0.00	0	\$0.00	0
June	0	\$0.00	0	0	\$0.00	0	\$0.00	0	\$0.00	0	\$0.00	0	\$0.00	0	\$0.00	0
July	0	\$0.00	0	0	\$0.00	0	\$0.00	0	\$0.00	0	\$0.00	0	\$0.00	0	\$0.00	0
August	0	\$0.00	0	0	\$0.00	0	\$0.00	0	\$0.00	0	\$0.00	0	\$0.00	0	\$0.00	0
September	0	\$0.00	0	0	\$0.00	0	\$0.00	0	\$0.00	0	\$0.00	0	\$0.00	0	\$0.00	0
October	0	\$0.00	0	0	\$0.00	0	\$0.00	0	\$0.00	0	\$0.00	0	\$0.00	0	\$0.00	0
November	0	\$0.00	0	0	\$0.00	0	\$0.00	0	\$0.00	0	\$0.00	0	\$0.00	0	\$0.00	0
December	0	\$0.00	0	0	\$0.00	0	\$0.00	0	\$0.00	0	\$0.00	0	\$0.00	0	\$0.00	0
Total	0	\$0.00	0	4	\$35,300.00	1	\$20,000.00	0	\$0.00	1	\$381,000.00	0	\$0.00	6	\$436,300.00	0
													% of Total Permits	13.95%	1.34%	0.00%





In April

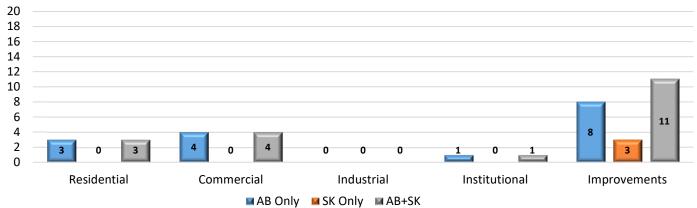


April Construction Value

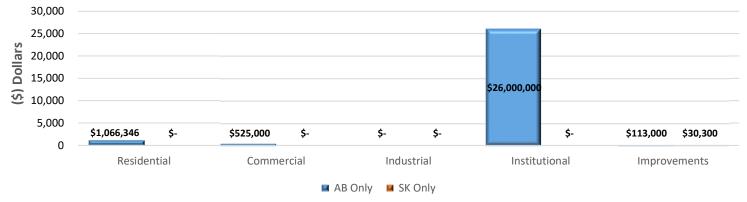


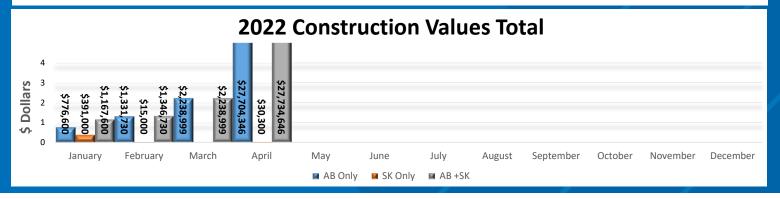
New Dwellings in April

April 2022 - Permits Issued



April 2022- Construction Values





Year	2018	2019	2020	2021	2022
# of Permits	194	151	151	189	43
Consturction Value	\$25,090,406	\$25,153,350	\$22,079,877	\$71,663,690	\$27,734,646
# of New Dwellings	38	40	28	32	9

April 2022 - Permits Issued					
Permit Number	Project Information	Type of Work	Construction Value Total	Construction Location	Lot/Block/Plan
AB					
LYDB004022MU	Commercial	Renovation	\$15,000.00	5302 50 Avenue	13 23 212 0169
LYDB004122MU	Commercial	Renovation	\$50,000.00	6004 50 Avenue	12 11 962 3891
LYDB003022MU	Commercial	Renovation	\$275,000.00	A-7701 44 Street	4 1 072 1697
LYDB004422MU	Commercial	Renovation	\$185,000.00	7005 44 Street	3 2 982 5315
AB	4		\$525,000.00		
LYDB003222MU	Institutional	Addition	\$26,000,000.00	5615 42 Street	63 2722 NY
AB	1	Total	\$26,000,000.00		
		Basement			
LYDB004722MU	Residential	Development	\$25,000.00	6026 13 Street	16 15 172 3446
LYDB003322MU	Residential	Basement Development	\$6,000.00	3504 51 Avenue	3 13 1479 RS
LYDB002922MU	Residential	Shed	\$6,000.00	3014 46 Avenue	49 7 852-1529
LYDB004222MU	Residential	Deck	\$30,000.00	2309 53 Avenue	9 48 862 2011
LYDB004522MU	Residential	Deck	\$5,000.00	6321 42 Street	4 10 992 6121
LYDB004622MU	Residential	Deck	\$5,000.00	5805 20 Street Close	83 58 112 5323
LYDB002822MU	Residential	Garage	\$1,000.00	24- 5302 56B Street	24 CONDO PL 962 3743
LYDB004822MU	Residential	Garage	\$35,000.00	5209 32 Street	5 19 1679 TR
AB	8	TOTAL	\$113,000.00		
LYDB003422MU	Residential	New Construction	\$340,000.00	6107 13 Street Close	31 16 172 3446
LYDB004322MU	Residential	New Construction	\$400,000.00	6108 13 Street Close	16 182 3083
LYDB003122MU	Residential	New Construction	\$326,346.00	5008 57 Avenue	13 55 6477 KS
AB	3	TOTAL	\$1,066,346.00		
	16	AB TOTAL	\$27,704,346.00		
SK					
LYDB003922MU	Residential	Garage	\$20,000.00	3202 49 Avenue	14 C BX1084
LYDB003622MU	Residential	Deck	\$8,300.00	1511 48 Avenue	6 5 101874955
LYDB003522MU	Residential	Deck	\$2,000.00	2201 46 Avenue	19 10 101903060
	2	TOTAL	\$30,300.00		
	3	SK TOTAL	\$30,300.00		

	SK TOTAL	\$30,300.00	3 SK PERMITS
19 PERMITS	AB TOTAL	\$27,704,346.00	16 AB PERMITS
ISSUED	AB + SK	\$27,734,646.00	
	TOTAL		