## City of Lloydminster 2022 Building Statistics

### Year To Date

	Comme	nercial				Industrial				Institution	al				Res	idential																					Pen	mit Total
Month	Ne	ew l	Prt. I	Improvement	Prt.	New	Prt.	Improveme	nt Prt.	New	Prt	. Impro	vement	Prt.	Prt.	New Single Det.	#	Prt.	Semi-Detached/ Duplex	#	Prt.	Mobile Home	#	Prt.	New Apartment	#	Prt.	New Rowhouse #	Prt.	New Townhouse	#	Prt.	Improvement	Prt.	Garage	# of Dwellings	Prts.	Value (\$)
January	\$80,00	00.00	1	\$83,600.00	2	\$381,000.00	1	\$14,000.0	) 1	\$0.00	0	\$(	0.00	0	2	\$560,000.00	2	0	\$0.00	0	0	\$0.00	0	0	\$0.00	0	0	\$0.00 0	0	\$0.00	0	2	\$49,000.00	0	\$0.00	2	9	\$1,167,600.00
February	\$0.0	.00	0 \$	\$841,730.00	4	\$0.00	0	\$0.00	0	\$0.00	0	\$(	0.00	0	1	\$480,000.00	1	0	\$0.00	0	0	\$0.00	0	0	\$0.00	0	0	\$0.00 0	0	\$0.00	0	2	\$25,000.00	0	\$0.00	1	7	\$1,346,730.00
March	\$0.0	.00	0 \$	\$853,999.00	3	\$0.00	0	\$0.00	0	\$0.00	0	\$(	0.00	0	3	\$1,380,000.00	3	0	\$0.00	0	0	\$0.00	0	0	\$0.00	0	0	\$0.00 0	0	\$0.00	0	0	\$5,000.00	2	\$0.00	3	8	\$2,238,999.00
April	\$0.0	.00	0 9	\$525,000.00	4	\$0.00	0	\$0.00	0	\$0.00	0	\$26,00	0,000.00	1	3	\$1,066,346.00	3	0	\$0.00	0	0	\$0.00	0	0	\$0.00	0	0	\$0.00 0	0	\$0.00	0	9	\$88,300.00	2	\$55,000.00	3	19	\$27,734,646.00
May	\$0.0	.00	0	\$25,000.00	1	\$1,500,000.00	1	\$0.00	0	\$0.00	0	\$(	0.00	0	6	\$1,940,000.00	6	0	\$0.00	0	0	\$0.00	0	0	\$0.00	0	0	\$0.00 0	0	\$0.00	0	10	\$387,505.00	1	\$35,000.00	6	19	\$3,887,505.00
June	\$2,000,0	,000.000	2 \$	\$185,000.00	2	\$0.00	0	\$0.00	0	\$0.00	0	\$(	0.00	0	4	\$1,741,000.00	4	0	\$0.00	0	0	\$0.00	0	0	\$0.00	0	3	\$1,660,000.00 15	0	\$0.00	0	12	\$236,003.00	0	\$0.00	19	23	\$5,822,003.00
July	\$0.0	.00	0 \$	\$279,000.00	2	\$0.00	0	\$0.00	0	\$0.00	0	\$180	00.000	1	4	\$1,520,000.00	4	0	\$0.00	0	0	\$0.00	0	0	\$0.00	0	1	\$600,000.00 4	0	\$0.00	0	7	\$61,935.00	0	\$0.00	8	15	\$2,640,935.00
August	\$0.0			\$573,900.00	6	\$0.00	0	\$0.00	0	\$0.00	0	\$(	0.00	0	4	\$1,879,000.00	4	1	\$150,000.00	2	0	\$0.00	0	0	\$0.00	0	8	\$6,100,000.00 36	0	\$0.00	0	5	\$1,492,000.00	1	\$85,000.00	42	25	\$10,279,900.00
September	\$0.0	.00	0 \$	\$132,000.00	3	\$0.00	0	\$205,000.0	0 1	\$0.00	0	\$(	0.00	0	4	\$2,249,000.00	4	0	\$0.00	0	0	\$0.00	0	0	\$0.00	0	0	\$0.00 0	0	\$0.00	0	6	\$93,522.00	0	\$0.00	4	14	\$2,679,522.00
October	\$0.0	.00	0 9	\$610,000.00	4	\$0.00	0	\$0.00	0	\$0.00	0	\$(	0.00	0	0	\$0.00	0	1	\$150,000.00	2	0	\$0.00	0	0	\$0.00	0	6	\$3,600,000.00 36	0	\$0.00	0	0	\$126,000.00	7	\$0.00	38	18	\$4,486,000.00
November	\$0.0	.00	0 \$	\$477,342.00	2	\$0.00	0	\$0.00	0	\$0.00	0	\$(	0.00	0	1	\$450,000.00	1	0	\$0.00	0	0	\$0.00	0	0	\$0.00	0	0	\$0.00 0	0	\$0.00	0	1	\$200,000.00	0	\$0.00	1	4	\$1,127,342.00
December	\$0.0	.00	0 9	\$388,500.00	3	\$0.00	0	\$0.00	0	\$0.00	0	\$(	0.00	0	2	\$975,000.00	2	0	\$0.00	0	0	\$0.00	0	0	\$0.00	0	0	\$0.00 0	0	\$0.00	0	4	\$790,000.00	0	\$0.00	2	9	\$2,153,500.00
	\$2,080,0	,000.00	3	\$0.00	36	\$1,881,000.00	2	\$219,000.0	0 2	\$0.00	0	\$26,18	0,000.00	2	34	\$14,240,346.00	34	2	\$300,000.00	4	0	\$0.00	0	0	\$0.00	0	18	\$11,960,000.00 91	0	\$0.00	0	58	\$3,554,265.00	13	\$175,000.00	129	170	\$65,564,682.00

#### Year To Year Totals

Year	Commercial	Industrial	Institutional	Residential		Permit Total
	New Prt. Improvement Prt.	New Prt. Improvement Prt.	New Prt. Improvement Prt.	Prt. New Single Det. # Prt.		New Rowhouse # Prt. New Townhouse # Prt. Improvement Prt. Garage # of Dwellings Prts. Value (\$)
2022	\$2,080,000.00 3 \$0.00 36	\$1,881,000.00 2 \$219,000.00 2	\$0.00 0 \$26,180,000.00 2	34 \$14,240,346.00 34 2		\$11,960,000.00 91 0 \$0.00 0 58 \$3,554,265.00 13 \$175,000.00 129 170 \$65,564,682.
2021	\$12,905,000.00 3 \$12,883,594.00 73	\$4,311,394.00 2 \$4,735,000.00 5	\$7,100,000.00 1 \$16,011,080.00 4	28 \$11,234,000.00 30 1	2 0 \$0.00 0 0 \$0.00 0	\$0.00 0 0 \$0.00 0 52 \$1,873,622.00 20 \$150,000.00 32 189 \$71,633,690.
2020	\$3,585,000.00 4 \$4,577,330.00 20	\$3,900,000.00 2 \$0.00 0	\$0.00 0 \$835,140.00 6	24 \$7,363,383.00 24 0	0 0 \$0.00 0 0 \$0.00 1	\$560,000.00 4 0 \$0.00 0 83 \$1,113,024.00 9 \$146,000.00 28 149 \$22,079,877.
2019	\$5,875,273.50 4 \$5,461,401.29 31	\$1,900,000.00 2 \$88,000.00 3	\$0.00 0 \$1,992,500.00 6	18 \$5,688,500.00 18 0	0 0 \$0.00 0 0 \$0.00 0 5	\$3,023,276.00 16 0 \$0.00 0 80 \$1,049,400.00 2 \$75,000.00 40 143 \$25,153,350.
2018	\$2,523,795.00 5 \$6,099,045.00 42	\$0.00 0 \$887,000.00 3	\$0.00 0 \$1,825,866.00 8	38 \$12,041,000.00 38 0	0 0 \$0.00 0 0 \$0.00 0	\$0.00 0 0 \$0.00 0 94 \$1,616,700.00 4 \$97,000.00 38 194 \$25,090,406.
2017	\$10,848,000.00 5 \$6,812,660.00 46	\$1,650,000.00 2 \$476,098.15 5	\$674,000.00 1 \$760,000.00 2	51 \$16,321,900.00 51 0	0 0 \$0.00 0 0 \$0.00 0	\$1,545,000.00 8 1 \$465,000.00 4 89 \$1,020,460.00 6 \$121,500.00 63 212 \$40,732,618.
2016	\$4,858,293.00 7 \$5,687,433.00 35	\$2,400,000.00 5 \$384,000.00 5	\$0.00 0 \$4,580,000.00 3	51 \$16,125,057.00 51 0	0 1 \$85,000.00 1 0 \$0.00 0 1	\$860,000.00 6 0 \$0.00 0 141 \$1,629,521.00 8 \$175,452.00 58 257 \$36,784,756.
2015	\$36,380,121.00 27 \$12,764,942.00 50	\$9,579,783.00 7 \$450,030.00 3	\$0.00 0 \$14,492,183.00 6	107 \$36,733,668.00 107 0	0 \$0.00 0 0 \$0.00 0 1	\$1,000,000.00 9 2 \$1,200,000.00 8 172 \$6,414,697.61 12 \$255,000.00 124 375 \$119,270,424
2014	\$36,105,414.00 17 \$8,760,278.00 37	\$19,218,290.50 11 \$1,217,000.00 3	\$90,000.00 1 \$3,294,000.00 4	254 \$68,331,474.00 245 0	0 3 \$372,000.00 3 6 \$25,358,000.00 300 2	\$1,400,000.00   16   9   \$4,137,218.00   36   217   \$4,247,205.00   44   \$204,000.00   600   599   \$172,734,879
2013	\$56,345,014.42 15 \$16,718,307.00 52	\$21,371,379.00 17 \$2,985,404.00 10	\$9,000,000.00 1 \$657,651.00 7	241 \$64,885,874.00 245 0	0 3 \$404,000.00 3 0 \$0.00 0 28 \$	\$13,756,506.00   132   1   \$600,367.00   4   199   \$1,440,943.87   11   \$243,716.00   384   585   \$188,409,162
2012	\$10,380,900.00 11 \$6,739,590.00 44	\$13,130,000.00 15 \$7,473,610.00 14	\$45,981,995.00 7 \$1,331,847.00 7	253 \$65,842,990.00 253 0	0 8 \$800,000.00 8 5 \$21,400,000.00 206 24 \$	\$13,504,107.00 115 1 \$524,077.00 4 182 \$1,377,717.00 12 \$285,301.00 586 583 \$188,772,134
2011	\$11,167,059.00 17 \$7,150,574.00 42	\$25,931,706.00 27 \$521,500.00 4	\$57,541,220.00 10 \$1,210,229.00 6	234 \$59,614,276.00 234 0	0 8 \$1,004,151.00 8 1 \$4,095,000.00 63 6	\$6,822,325.00 50 3 \$3,643,000.00 18 198 \$1,314,344.00 22 \$310,188.00 373 578 \$180,325,572
2010	\$26,663,773.00 10 \$6,615,408.00 56	\$19,983,378.00 9 \$1,068,065.00 6	\$118,000.00 3 \$6,230,023.00 12	180 \$44,756,679.00 180 1	2 5 \$641,630.00 5 0 \$0.00 0 1	\$965,000.00 5 3 \$2,684,775.00 27 238 \$2,016,103.00 22 \$286,381.00 219 546 \$112,464,215
2009	\$6,953,000.00 6 \$12,225,290.00 31	\$975,000.00 1 \$1,163,500.00 6	\$1,363,000.00 2 \$110,800.00 4	81 \$18,016,975.00 81 0	0 6 \$660,000.00 6 1 \$3,600,000.00 24 0	\$0.00 0 1 \$471,590.00 3 230 \$1,832,793.00 24 \$366,355.00 114 393 \$47,738,303.
2008	\$8,229,810.00 15 \$8,097,150.00 45	\$5,188,909.00 6 \$329,820.00 2	\$0.00 0 \$3,857,184.00 9	142 \$33,657,028.73 142 0		\$1,901,920.00 14 2 \$7,355,260.00 42 267 \$2,408,840.00 5 \$76,620.00 380 502 \$96,055,552.
2007	\$21,023,000.00 13 \$13,405,450.00 45	\$5,330,000.00 9 \$4,698,100.00 10	\$0.00 0 \$2,840,421.00 7	254 \$53,675,345.27 254 1		\$5,787,318.27 65 0 \$0.00 0 283 \$2,202,077.86 41 \$469,109.03 386 669 \$118,627,261
2006	\$5,541,130.00 10 \$7,284,085.24 35	\$9,916,754.50 14 \$739,000.00 6	\$6,591,758.60 3 \$8,900,517.00 5	260 \$51,505,457.27 260 4		\$1,848,000.00   14   2   \$7,537,500.00   75   185   \$4,227,143.23   29   \$407,850.00   494   562   \$116,194,068
2005	\$12,221,000.00 5 \$4,754,800.00 32	\$15,569,701.00 19 \$2,110,245.00 12	\$26,847,000.00 2 \$1,485,500.00 4	262 \$40,347,884.00 262 1	22 0 \$0.00 0 5 \$10,967,000.00 158 3	\$4,480,000.00 62 0 \$0.00 0 129 \$1,210,745.00 31 \$252,902.00 504 505 \$122,534,777
2004	\$10,203,005.00 19 \$3,015,208.05 43	\$7,521,914.00 17 \$756,775.00 7	\$275,000.00 1 \$676,100.00 3	264 \$35,503,300.00 264 0	0 0 \$0.00 0 2 \$10,800,000.00 98 0	\$0.00 0 1 \$1,800,000.00 36 96 \$1,078,050.00 33 \$326,308.00 398 486 \$71,955,660.
2003	\$7,177,500.00 10 \$6,229,928.00 38	\$1,095,525.00 7 \$65,155.32 9	\$0.00 0 \$113,487.00 5	197 \$23,615,800.00 197 0	0 2 \$110,000.00 2 0 \$0.00 0	\$0.00 0 0 \$0.00 0 78 \$1,036,150.00 25 \$182,800.00 199 371 \$39,626,345.
2002	\$3,976,045.00 8 \$2,479,850.00 51	\$2,165,950.00 6 \$841,607.00 12	\$0.00 0 \$384,488.00 3	286 \$32,760,400.00 286 0		\$737,000.00 8 0 \$0.00 0 101 \$843,523.77 19 \$127,000.00 308 503 \$45,085,863.
2001	\$4,156,000.00 9 \$1,155,220.00 23	\$3,093,119.00 17 \$2,734,000.00 10	\$0.00 0 \$7,210,686.00 6	183 \$20,842,475.00 183 0	0 2 \$110,000.00 2 1 \$1,500,000.00 24 3	\$890,000.00   12   0   \$0.00   0   97   \$931,896.46   28   \$199,601.00   221   379   \$42,822,997.
2000	\$2,819,200.00 9 \$6,198,902.00 28	\$2,812,800.00 12 \$1,247,700.00 15	\$15,769,100.00 2 \$0.00 0	140 \$15,975,396.45 140 0		\$234,000.00 3 0 \$0.00 0 65 \$1,123,725.00 26 \$244,100.00 145 300 \$46,591,473.
1999	\$11,471,000.00 16 \$873,600.00 18		\$10,240,159.00 9 \$1,361,000.00 4	99 \$11,624,500.00 99 0		\$1,148,000.00   16   0   \$0.00   0   36   \$1,283,600.00   29   \$262,800.00   120   231   \$42,730,133.
1998	\$425,000.00 5 \$1,791,400.00 22	\$2,820,000.00 10 \$1,459,000.00 10	\$0.00 0 \$2,848,000.00 3	125 \$14,110,150.00 125 0	0 0 \$0.00 0 1 \$100,000.00 18 3	\$1,653,700.00 24 0 \$0.00 0 33 \$1,330,300.00 34 \$222,900.00 167 246 \$26,760,450.

#### Permit Totals By Month

	2022	D-4-	2024	D-t-	2020	D-4-	2040	Deta	2040	D-4-	2047	D-4-	2040	D-t-	2045	D-4-	2044		2042	D-4-	2042	Data	2044		2040	D-t-	1 2000	D-t-	2000	D-t-	2007	D-4-	2000	
Month	2022	Pris	2021	Pris	2020	Pris	2019	Pris	2010	Pris	2017	Prts	2016	Prts.	2015	Pris.	2014	Pri	18. 2013	Pris.	2012	Prts.	2011 F	rts.	2010	Prts.	2009	Prts.	2008	Pris.	2007	Pris.	2006	Prts.
January	\$1,167,600.00	0 9	\$ 1,356,000.	00 4	\$171,661.00	9	\$1,294,000.00	13	\$605,000.00	13	\$1,321,500.00	13	\$7,054,802.00	47	\$15,727,107.00	45	\$9,641,967	7.00 3	4 \$16,571,322.00	34	\$9,843,782.00	41	\$4,007,442.00	17 \$	2,921,689.00	22	\$509,660.00	16	\$1,162,790.00	21	\$8,455,848.36	41	\$3,302,200.00	32
February	\$1,346,730.00	0 7	\$ 2,016,500.	00 5	\$1,536,500.00	7	\$1,705,000.00	7	\$1,572,500.00	12	\$2,296,675.00	13	\$2,728,153.00	15	\$16,134,693.00	34	\$3,106,40	5.00 2	2 \$20,277,942.00	35	\$5,921,349.00	39	\$5,177,519.00	42 \$	4,503,110.00	37	\$1,450,620.00	11	\$3,211,995.00	26	\$6,705,420.00	38	\$8,850,180.00	30
March	\$2,238,999.00	0 8	\$ 3,936,002.	00 19	\$47,600.00	3	\$3,541,000.00	11	\$1,631,900.00	12	\$1,689,285.00	19	\$3,046,202.00	8	\$12,368,760.00	37	\$17,896,50	6.00 4	6 \$15,129,704.00	40	\$11,019,339.00	34	\$11,659,028.00	49 \$	8,633,282.00	33	\$2,639,636.00	19	\$6,410,843.00	35	\$9,120,486.00	55	\$3,950,100.00	33
April	\$27,734,646.0	00 19	\$ 3,180,200.	00 26	\$576,000.00	6	\$1,654,954.00	22	\$1,989,447.00	11	\$4,521,500.00	22	\$2,747,500.00	18	\$5,461,624.00	28	\$25,769,35	8.00 5	3 \$15,550,111.00	60	\$16,831,382.00	73	\$6,640,399.00	52 \$2	24,404,756.00	43	\$5,489,602.00	47	\$8,647,580.00	66	\$25,656,149.00	83	\$10,079,956.23	63
May	\$3,887,505.00	0 19	\$ 2,623,000.	00 7	\$760,250.00	12	\$1,375,247.29	18	\$2,026,966.00	17	\$3,305,210.00	26	\$4,711,860.00	31	\$12,184,500.00	31	\$11,479,05	1.00 4	1 \$14,441,694.00	68	\$12,923,566.00	65	\$13,135,221.00	66 \$	8,517,814.00	61	\$4,793,090.00	32	\$14,069,415.00	63	\$9,668,142.27	84	\$7,296,800.00	56
June	\$5,822,003.00	0 23	\$ 8,368,000.	00 17	\$121,500.00	15	\$2,949,773.50	16	\$2,932,000.00	31	\$2,170,550.00	24	\$4,775,267.00	31	\$9,508,843.00	43	\$20,398,81	7.50 7.	2 \$15,262,102.00	42	\$25,485,962.00	47	\$62,468,338.00	76 \$	9,298,207.00	75	\$4,250,770.00	67	\$13,385,210.00	59	\$7,381,325.90	73	\$10,943,428.50	44
July	\$2,640,935.00	0 15	\$ 3,431,280.	8 00	\$2,779,313.00	) 29	\$969,100.00	13	\$3,133,560.00	25	\$4,419,898.15	28	\$2,990,988.00	35	\$6,116,643.00	40	\$16,013,18	0.00 10	00 \$10,046,012.00	68	\$17,070,081.00	57	\$5,852,708.00	55 \$	6,836,736.00	53	\$2,340,212.00	35	\$11,746,544.00	53	\$12,571,670.91	72	\$6,858,905.45	45
August	\$10,279,900.0	00 25	\$ 15,528,822.	00 21	\$8,269,920.00	19	\$1,709,000.00	16	\$2,627,995.00	22	\$5,408,500.00	30	\$1,951,484.00	14	\$4,383,270.61	20	\$18,386,64	9.00 5	8 \$37,981,877.00	53	\$10,762,224.00	64	\$35,815,628.00	58 \$	5,220,969.00	66	\$7,162,783.00	38	\$3,266,984.73	44	\$7,362,423.13	69	\$13,017,222.00	74
September	\$2,679,522.00	0 14	\$ 10,689,960.	00 21	\$2,292,750.00	14	\$1,576,000.00	13	\$1,173,338.00	14	\$2,302,500.00	13	\$1,936,700.00	16	\$9,521,830.00	34	\$11,913,01	6.00 5	4 \$13,713,157.00	50	\$11,955,703.00	44	\$10,097,418.00	55 \$	6,262,429.00	52	\$3,308,198.00	38	\$5,195,970.00	42	\$9,688,940.00	46	\$4,998,629.79	41
October	\$4,486,000.00		\$ 6,217,126.	00 36	\$538,100.00	8	\$3,374,500.00	8	\$2,459,700.00	15	\$1,659,000.00	9	\$3,587,500.00	22	\$10,116,071.00	27	\$20,114,97		2 \$7,560,858.87	56	\$25,547,142.00	41	\$10,614,332.00	45 \$2	26,536,985.00	42	\$10,417,382.00	46	\$5,031,700.00	34	\$4,900,617.86	54	\$10,550,303.00	52
November	\$1,127,342.00	0 4	\$ 14,244,300.	00 21	\$917,300.00	14	\$1,261,776.00	6	\$3,537,500.00	12	\$1,584,500.00	9	\$659,900.00	11	\$15,894,530.00	20	\$12,644,45	8.00 3	3 \$14,159,143.00	43	\$35,860,820.00	46	\$9,364,805.00	34 \$	6,424,861.00		\$3,316,327.00	26	\$5,391,130.00	39	\$10,364,620.00	35	\$19,402,838.86	55
December	\$2,153,500.00	0 9	\$ 42,500.	00 4	\$4,068,983.00	13	\$3,743,000.00	0	\$1,400,500.00	10	\$10,053,500.00	6	\$594,400.00	9	\$1,852,553.00	16	\$5,370,500	0.00 2	4 \$7,715,239.42	36	\$5,550,784.00	32	\$5,492,734.00	29 \$	2,903,377.00	18	\$2,042,123.00	16	\$18,535,391.00	20	\$2,752,720.00	17	\$5,697,483.00	30
Totals	\$60,589,611.0	00 170	\$ 71,633,690.	00 189	\$22,079,877.0	0 149	\$25,153,350.79	143 \$	\$ 25,090,406.00	194	\$ 40,732,618.15	212	\$36,784,756.00	257	\$119,270,424.61	375	\$172,734,87	79.50 59	99 \$188,409,162.29	585	\$188,772,134.00	583	\$180,325,572.00	578 \$1	112,466,771.00	546	\$47,722,803.00	391	\$96,058,062.73	502	\$ 114,631,037.43	667	\$104,948,046.83	555

#### Quick Reference

Development	Permits	Value \$	Dwelling Units
Single Detached Dwelling	34	\$14,240,346.00	34
Semi-Detached Dwellings	2	\$300,000.00	4
Mobile Homes	0	\$0.00	0
Row/Townhouses	18	\$11,960,000.00	91
Apartments	0	\$0.00	0
Residential Improvements	58	\$3,554,265.00	N/A
Garages	13	\$175,000.00	N/A
New Commercial	3	\$2,080,000.00	N/A
Commercial Improvements	36	\$0.00	N/A
New Industrial	2	\$1,881,000.00	N/A
Industrial Improvements	2	\$219,000.00	N/A
New Institutional	0	\$0.00	N/A
Institutional Improvements	2	\$26,180,000,00	N/A

Month	1998	Prts.	1999	Prts.
January	\$1,911,500.00	16	\$1,584,000.00	12
February	\$2,391,050.00	22	\$1,504,000.00	13
March	\$1,058,500.00	16	\$1,259,800.00	14
April	\$1,815,000.00	22	\$5,002,600.00	17
May	\$2,017,200.00	27	\$6,237,800.00	24
June	\$3,637,000.00	28	\$7,620,759.00	24
July	\$2,729,900.00	27	\$1,174,000.00	15
August	\$3,195,200.00	25	\$1,365,300.00	19
September	\$1,189,800.00	17	\$4,910,274.00	30
October	\$3,310,100.00	19	\$2,706,500.00	15
November	\$1,613,200.00	13	\$7,610,600.00	30
December	\$1,372,000.00	13	\$2,125,500.00	20
Totals	\$26,240,450.00	245	\$43,101,133.00	233

2000	Prts.	2001	Prts.	2002	Prts.	2003	Prts.
\$1,686,183.00	14	\$1,768,500.00	19	\$3,080,500.00	40	\$1,401,500.00	16
\$770,000.00	11	\$4,469,852.00	18	\$3,136,650.00	33	\$893,947.00	11
\$2,099,000.00	20	\$2,366,000.00	21	\$2,553,700.00	34	\$5,252,000.00	22
\$3,472,800.00	30	\$3,593,204.46	32	\$5,208,986.00	45	\$2,968,651.32	31
\$13,686,183.00	47	\$8,421,045.00	77	\$4,052,540.00	56	\$2,081,840.00	35
\$2,454,275.00	21	\$3,449,629.00	33	\$4,276,154.77	53	\$5,346,800.00	43
\$6,082,294.00	38	\$3,980,900.00	40	\$6,042,896.00	62	\$4,030,500.00	42
\$2,732,287.00	34	\$3,616,300.00	42	\$5,817,987.00	54	\$2,401,003.00	32
\$3,275,400.00	29	\$3,702,894.00	29	\$3,158,100.00	41	\$4,201,125.00	38
\$7,946,976.00	26	\$2,338,856.00	30	\$3,746,800.00	41	\$4,078,700.00	44
\$1,234,000.00	15	\$1,629,986.00	18	\$920,500.00	13	\$5,165,861.00	28
\$1,680,108.45	15	\$1,658,380.00	20	\$2,757,500.00	28	\$2,269,564.00	25
\$47,119,506.45	300	\$40,995,546.46	379	\$44,752,313.77	500	\$40,091,491.32	367

2004	Prts.	2005	Prts.
1,408,300.00	13	\$22,711,300.00	25
\$1,564,908.00	19	\$18,045.00	27
3,112,700.00	34	\$2,323,500.00	43
\$5,338,004.00	55	\$5,512,500.00	56
6,258,458.00	57	\$1,958,820.00	48
5,040,200.00	43	\$14,557,122.00	41
88,690,150.00	74	\$12,652,400.00	50
8,513,795.00	51	\$1,226,200.00	62
6,093,055.00	36	\$6,954,200.00	61
\$5,111,300.00	32	\$1,602,959.00	38
13,504,140.00	32	\$9,295,245.00	27
6,866,900.00	27	\$2,130,590.00	22
71.501.910.00	473	\$80.942.881.00	500

## 2022 ALBERTA VS. SASKATCHEWAN PERMIT TOTALS

## **Alberta**

	Resid	dential						Prt	Commercial \$	Prt	Industrial \$	Prt	Institutional \$
	Prt	New Dwelling \$	#	Prt	Improvement \$	Prt	Garage \$	ΓIL	Commercial \$	FIL	inuusinai จ	FIL	เกรแนแบกสา จ
January	2	\$560,000.00	2	1	\$39,000.00	0	\$0.00	3	\$163,600.00	1	\$14,000.00	0	\$0.00
February	1	\$480,000.00	1	1	\$10,000.00	0	\$0.00	4	\$841,730.00	0	\$0.00	0	\$0.00
March	3	\$1,380,000.00	3	2	\$5,000.00	0	\$0.00	3	\$853,999.00	0	\$0.00	0	\$0.00
April	3	\$1,066,346.00	3	7	\$78,000.00	1	\$35,000.00	4	\$525,000.00	0	\$0.00	1	\$26,000,000.00
May	6	\$1,940,000.00	6	7	\$223,305.00	1	\$35,000.00	1	\$25,000.00	1	\$1,500,000.00	0	\$0.00
June	6	\$3,021,000.00	18	9	\$195,384.00	0	\$0.00	3	\$1,185,000.00	0	\$0.00	0	\$0.00
July	3	\$1,320,000.00	3	6	\$58,935.00	0	\$0.00	2	\$279,000.00	0	\$0.00	1	\$180,000.00
August	8	\$4,279,000.00	24	3	\$1,477,000.00	0	\$0.00	3	\$453,900.00	0	\$0.00	0	\$0.00
September	4	\$2,249,000.00	4	5	\$79,000.00	0	\$0.00	1	\$60,000.00	1	\$205,000.00	0	\$0.00
October	6	\$3,600,000.00	32	7	\$126,000.00	0	\$0.00	3	\$545,000.00	0	\$0.00	0	\$0.00
November	1	\$450,000.00	1	0	\$0.00	0	\$0.00	1	\$152,342.00	0	\$0.00	0	\$0.00
December	2	\$975,000.00	2	4	\$790,000.00	0	\$0.00	3	\$388,500.00	0	\$0.00	0	\$0.00
Total	45	\$21,320,346.00	99	52	\$3,081,624.00	2	\$70,000.00	31	\$5,473,071.00	3	\$1,719,000.00	2	\$26,180,000.00

Total Permi	ts	
Permits	Value \$	Dwellings
7	\$776,600.00	2
6	\$1,331,730.00	1
8	\$2,238,999.00	3
16	\$27,704,346.00	3
16	\$3,723,305.00	6
18	\$4,401,384.00	18
12	\$1,837,935.00	3
14	\$6,209,900.00	24
11	\$2,593,000.00	4
16	\$4,271,000.00	32
2	\$602,342.00	1
9	\$2,153,500.00	2
		•

\$57,844,041.00

of Total Permits	79 41%	88 22%	79 20%

135

## Saskatchewan

	Resid	dential						D-4	C	D-4	lus alcontación I (f	D-4	lastituti sast f
	Prt	New Dwelling \$	#	Prt	Improvement \$	Prt	Garage \$	Prt	Commercial \$	Prt	Industrial \$	Prt	Institutional \$
January	0	\$0.00	0	1	\$10,000.00	0	\$0.00	0	\$0.00	1	\$381,000.00	0	\$0.00
February	0	\$0.00	0	1	\$15,000.00	0	\$0.00	0	\$0.00	0	\$0.00	0	\$0.00
March	0	\$0.00	0	0	\$0.00	0	\$0.00	0	\$0.00	0	\$0.00	0	\$0.00
April	0	\$0.00	0	2	\$10,300.00	1	\$20,000.00	0	\$0.00	0	\$0.00	0	\$0.00
May	0	\$0.00	0	3	\$164,200.00	0	\$0.00	0	\$0.00	0	\$0.00	0	\$0.00
June	1	\$380,000.00	1	3	\$40,619.00	0	\$0.00	1	\$1,000,000.00	0	\$0.00	0	\$0.00
July	2	\$800,000.00	5	1	\$3,000.00	0	\$0.00	0	\$0.00	0	\$0.00	0	\$0.00
August	5	\$3,850,000.00	18	2	\$15,000.00	1	\$85,000.00	3	\$120,000.00	0	\$0.00	0	\$0.00
September	0	\$0.00	0	1	\$14,522.00	0	\$0.00	2	\$72,000.00	0	\$0.00	0	\$0.00
October	1	\$150,000.00	2	0	\$0.00	0	\$0.00	1	\$65,000.00	0	\$0.00	0	\$0.00
November	0	\$0.00	0	1	\$200,000.00	0	\$0.00	1	\$325,000.00	0	\$0.00	0	\$0.00
December	0	\$0.00	0	0	\$0.00	0	\$0.00	0	\$0.00	0	\$0.00	0	\$0.00
				•	•		•						
Total	9	\$5,180,000.00	26	15	\$472,641.00	2	\$105,000.00	8	\$1,582,000.00	1	\$381,000.00	0	\$0.00

Total Permits										
Permits	Value \$	Dwellings								
2	\$391,000.00	0								
1	\$15,000.00	0								
0	\$0.00	0								
3	\$30,300.00	0								
3	\$164,200.00	0								
5	\$1,420,619.00	1								
3	\$803,000.00	5								
11	\$4,070,000.00	18								
3	\$86,522.00	0								
2	\$215,000.00	2								
2	\$525,000.00	0								
0	\$0.00	0								
-										
35	\$7,720,641.00	26								

% of Total Permits	20.59%	11.78%	20.80%

# **Monthly Totals**

			Darrell
	Prts	Value \$	Dwell
	1110	ναιασ φ	#
January	9	\$1,167,600.00	2
February	7	\$1,346,730.00	1
March	8	\$2,238,999.00	3
April	19	\$27,734,646.00	3
May	19	\$3,887,505.00	6
June	23	\$5,822,003.00	19
July	15	\$2,640,935.00	8
August	25	\$10,279,900.00	42
September	14	\$2,679,522.00	4
October	18	\$4,486,000.00	34
November	4	\$1,127,342.00	1
December	9	\$2,153,500.00	2

Year To Date 170 \$65,564,682.00 125






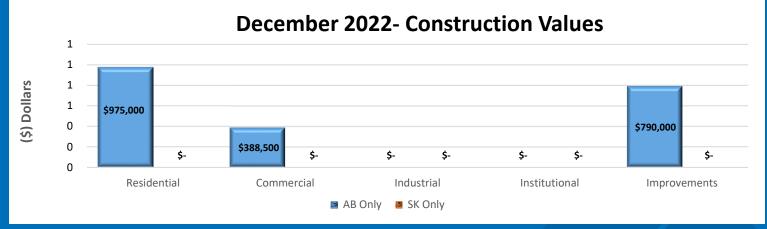
Permits issued
In December

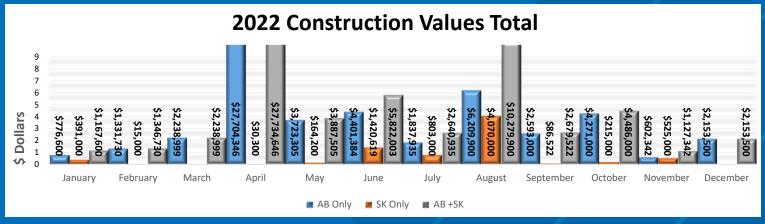


December Construction Value









Year	2018	2019	2020	2021	2022
# of Permits	194	151	151	189	170
<b>Consturction Value</b>	\$25,090,406	\$25,153,350	\$22,079,877	\$71,663,690	\$65,564,682
# of New Dwelling Units	38	40	28	32	125

December 2022 - Permits Issued					
Permit Number	Project Information	Type of Work	Construction Value Total	Construction Location	Lot/Block/Plan
AB					
LYDB017222MU	Residential	New Construction	\$325,000.00	6201 22 Street	23 7 142 3911
LYDB017922MU	Residential	New Construction	\$650,000.00	6002 13 Street	23 15 222 1235
AB	2		\$975,000.00		
LYDB016722MU	Residential	Basement Development	\$65,000.00	5515 38 Street	3 70 3021 TR
LYDB017322MU	Residential	Renovation	\$75,000.00	6809 42 Street	10 13 042 3714
LYDB017422MU	Residential	Renovation	\$400,000.00	5002 57 Avenue	10 55 6477 KS
LYDB017522MU	Residential	Apartment Builing Renovation	\$250,000.00	3801 52 Avenue	2 1 792 1716
АВ	4	Total	\$790,000.00		
LYDB017622MU	Commercial	Renovation	\$85,000.00	8- 6305 43 Street	2 4 992 4748
LYDB017722MU	Commercial	Renovation	\$140,000.00	202- 5004 18 Street	Unit 4 Condo Pl 082 3229
LYDB017822MU	Commercial	Renovation	\$163,500.00	4305 57 Avenue	3 762 1667
АВ	3	TOTAL	\$388,500.00		
	9	AB TOTAL	\$2,153,500.00		
SK					
SK	0	TOTAL	\$0.00		
SK	0	TOTAL	\$0.00		
	0	SK TOTAL	\$0.00		
9 PERMITS ISSUED		SK TOTAL	\$0.00	0 SK PERMITS	
		AB TOTAL	\$2,153,500.00	9 AB PERMITS	2 New AB Dwelling Units
		AB + SK TOTAL	\$2,153,500.00		