City of Lloydminster 2018 Building Statistics

Year To Date

Month	Commercial		Industrial		Institutional		Re	esidential															Perm	nit Total
World	New Prt.	Improvement Prt.	New Prt.	Improvement Prt.	New Prt.	Improvement Prt.	Prt.	New Single Det. #	Prt.	Semi-Detached #	Prt.	Mobile Home #	Prt.	New Apartment #	Prt.	New Rowhouse #	Prt.	New Townhouse #	Prt.	Improvement Prt.	Garage # 0	of Dwellings	Prts.	Value (\$)
January	\$0.00 0	\$335,000.00 4	\$0.00 0	\$0.00 0	\$0.00 0	\$0.00 0	1	\$180,000.00 1	0	\$0.00 0	0	\$0.00 0	0	\$0.00 0	0	\$0.00 0	0	\$0.00 0	8	\$90,000.00 0	\$0.00	1	13	\$605,000.00
February	\$0.00 0	\$129,000.00 2	\$0.00 0	\$0.00 0	\$0.00 0	\$0.00 0	4	\$1,234,000.00 4	0	\$0.00 0	0	\$0.00 0	0	\$0.00 0	0	\$0.00 0	0	\$0.00 0	6	\$209,500.00 0	\$0.00	4	12	\$1,572,500.00
March	\$400,000.00 1	\$675,900.00 5	\$0.00 0	\$0.00 0	\$0.00 0	\$540,000.00 2	0	\$0.00 0	0	\$0.00 0	0	\$0.00 0	0	\$0.00 0	0	\$0.00 0	0	\$0.00 0	4	\$16,000.00 0	\$0.00	0	12	\$1,631,900.00
April	\$0.00 0	\$582,447.00 2	\$0.00 0	\$0.00 0	\$0.00 0	\$0.00 0	4	\$1,365,000.00 4	0	\$0.00 0	0	\$0.00 0	0	\$0.00 0	0	\$0.00 0	0	\$0.00 0	5	\$42,000.00 0	\$0.00	4	11	\$1,989,447.00
May	\$0.00 0	\$280,000.00 1	\$0.00 0	\$0.00 0	\$0.00 0	\$137,466.00 1	5	\$1,425,000.00 5	0	\$0.00 0	0	\$0.00 0	0	\$0.00 0	0	\$0.00 0	0	\$0.00 0	10	\$184,500.00 0	\$0.00	5	17	\$2,026,966.00
June	\$0.00 0	\$0.00 0	\$0.00 0	\$0.00 0	\$0.00 0	\$0.00 0	0	\$0.00 0	0	\$0.00 0	0	\$0.00 0	0	\$0.00 0	0	\$0.00 0	0	\$0.00 0	0	\$0.00 0	\$0.00	0	0	\$0.00
July	\$0.00 0	\$0.00 0	\$0.00 0	\$0.00 0	\$0.00 0	\$0.00 0	0	\$0.00 0	0	\$0.00 0	0	\$0.00 0	0	\$0.00 0	0	\$0.00 0	0	\$0.00 0	0	\$0.00 0	\$0.00	0	0	\$0.00
August	\$0.00 0	\$0.00 0	\$0.00 0	\$0.00 0	\$0.00 0	\$0.00 0	0	\$0.00 0	0	\$0.00 0	0	\$0.00 0	0	\$0.00 0	0	\$0.00 0	0	\$0.00 0	0	\$0.00 0	\$0.00	0	0	\$0.00
September	\$0.00 0	\$0.00 0	\$0.00 0	\$0.00 0	\$0.00 0	\$0.00 0	0	\$0.00 0	0	\$0.00 0	0	\$0.00 0	0	\$0.00 0	0	\$0.00 0	0	\$0.00 0	0	\$0.00 0	\$0.00	0	0	\$0.00
October	\$0.00 0	\$0.00 0	\$0.00 0	\$0.00 0	\$0.00 0	\$0.00 0	0	\$0.00 0	0	\$0.00 0	0	\$0.00 0	0	\$0.00 0	0	\$0.00 0	0	\$0.00 0	0	\$0.00 0	\$0.00	0	0	\$0.00
November	\$0.00 0	\$0.00 0	\$0.00 0	\$0.00 0	\$0.00 0	\$0.00 0	0	\$0.00 0	0	\$0.00 0	0	\$0.00 0	0	\$0.00 0	0	\$0.00 0	0	\$0.00 0	0	\$0.00 0	\$0.00	0	0	\$0.00
December	\$0.00 0	\$0.00 0	\$0.00 0	\$0.00 0	\$0.00 0	\$0.00 0	0	\$0.00 0	0	\$0.00 0	0	\$0.00 0	0	\$0.00 0	0	\$0.00 0	0	\$0.00 0	0	\$0.00 0	\$0.00	0	0	\$0.00
	\$400,000.00 1	\$2,002,347.00 14	\$0.00 0	\$0.00 0	\$0.00 0	\$677,466.00 3	14	\$4,204,000.00 14	0	\$0.00 0	0	\$0.00 0	0	\$0.00 0	0	\$0.00 0	0	\$0.00 0	33	\$542,000.00 0 !	\$0.00	14	65	\$7,825,813.00

Year To Year Totals

Year	Commercial	Industrial	Institutional	Residential	1					Permit Total
real	New Prt. Improvement Prt.	New Prt. Improvement Prt.	New Prt. Improvement Prt.	Prt. New Single Det. # Prt.	Semi-Detached # Prt.	Mobile Home # Prt. New A	partment # Prt. New	Rowhouse # Prt. New Townhouse #	Prt. Improvement Prt. Garage # of [Owellings Prts. Value (\$)
2018	\$400,000.00 1 \$2,002,347.00 14	\$0.00 0 \$0.00 0	\$0.00 0 \$677,466.00 3	14 \$4,204,000.00 14 0	\$0.00 0 0	\$0.00 0 0	\$0.00 0 0	\$0.00 0 0 \$0.00 0	33 \$542,000.00 0 \$0.00	14 65 \$7,825,813.00
2017	\$10,848,000.00 5 \$6,812,660.00 46	\$1,650,000.00 2 \$476,098.15 5	\$674,000.00 1 \$760,000.00 2	51 \$16,321,900.00 51 0	\$0.00 0 0	\$0.00 0 0	\$0.00 0 0 \$1	,545,000.00 8 1 \$465,000.00 4	89 \$1,020,460.00 6 \$121,500.00	63 212 \$40,732,618.15
2016	\$4,858,293.00 7 \$5,687,433.00 35	\$2,400,000.00 5 \$384,000.00 5	\$0.00 0 \$4,580,000.00 3	51 \$16,125,057.00 51 0	\$0.00 0 1	\$85,000.00 1 0	\$0.00 0 1 \$	860,000.00 6 0 \$0.00 0	141 \$1,629,521.00 8 \$175,452.00	58 257 \$36,784,756.00
2015	\$36,380,121.00 27 \$12,764,942.00 50	\$9,579,783.00 7 \$450,030.00 3	\$0.00 0 \$14,492,183.00 6	107 \$36,733,668.00 107 0	\$0.00 0	\$0.00 0 0		,000,000.00 9 2 \$1,200,000.00 8	172 \$6,414,697.61 12 \$255,000.00	124 375 \$119,270,424.61
2014	\$36,105,414.00 17 \$8,760,278.00 37	\$19,218,290.50 11 \$1,217,000.00 3	\$90,000.00 1 \$3,294,000.00 4	254 \$68,331,474.00 245 0	\$0.00 0 3			,400,000.00 16 9 \$4,137,218.00 36	217 \$4,247,205.00 44 \$204,000.00	600 599 \$172,734,879.50
2013	\$56,345,014.42 15 \$16,718,307.00 52	\$21,371,379.00 17 \$2,985,404.00 10	\$9,000,000.00 1 \$657,651.00 7	241 \$64,885,874.00 245 0	\$0.00 0 3	\$404,000.00 3 0		,756,506.00 132 1 \$600,367.00 4	199 \$1,440,943.87 11 \$243,716.00	384 585 \$188,409,162.29
2012	\$10,380,900.00 11 \$6,739,590.00 44	\$13,130,000.00 15 \$7,473,610.00 14	\$45,981,995.00 7 \$1,331,847.00 7	253 \$65,842,990.00 253 0	\$0.00 0 8			,504,107.00 115 1 \$524,077.00 4	182 \$1,377,717.00 12 \$285,301.00	586 583 \$188,772,134.00
2011	\$11,167,059.00 17 \$7,150,574.00 42	\$25,931,706.00 27 \$521,500.00 4	\$57,541,220.00 10 \$1,210,229.00 6	234 \$59,614,276.00 234 0	\$0.00 0 8			822,325.00 50 3 \$3,643,000.00 18	198 \$1,314,344.00 22 \$310,188.00	373 578 \$180,325,572.00
2010	\$26,663,773.00 10 \$6,615,408.00 56	\$19,983,378.00 9 \$1,068,065.00 6	\$118,000.00 3 \$6,230,023.00 12	180 \$44,756,679.00 180 1	\$435,000.00 2 5	\$641,630.00 5 0		965,000.00 5 3 \$2,684,775.00 27	238 \$2,016,103.00 22 \$286,381.00	219 546 \$112,464,215.00
2009	\$6,953,000.00 6 \$12,225,290.00 31	\$975,000.00 1 \$1,163,500.00 6	\$1,363,000.00 2 \$110,800.00 4	81 \$18,016,975.00 81 0	\$0.00 0 6		00,000.00 24 0	\$0.00 0 1 \$471,590.00 3	230 \$1,832,793.00 24 \$366,355.00	114 393 \$47,738,303.00
2008	\$8,229,810.00 15 \$8,097,150.00 45	\$5,188,909.00 6 \$329,820.00 2	\$0.00 0 \$3,857,184.00 9	142 \$33,657,028.73 142 0	\$0.00 0 1			901,920.00 14 2 \$7,355,260.00 42	267 \$2,408,840.00 5 \$76,620.00	380 502 \$96,055,552.73
2007	\$21,023,000.00 13 \$13,405,450.00 45	\$5,330,000.00 9 \$4,698,100.00 10	\$0.00 0 \$2,840,421.00 7	254 \$53,675,345.27 254 1	496,440.00 2 0			787,318.27 65 0 \$0.00 0	283 \$2,202,077.86 41 \$469,109.03	386 669 \$118,627,261.43
2006	\$5,541,130.00 10 \$7,284,085.24 35	\$9,916,754.50 14 \$739,000.00 6	\$6,591,758.60 3 \$8,900,517.00 5	260 \$51,505,457.27 260 4	1,052,773.00 6 0			348,000.00 14 2 \$7,537,500.00 75	185 \$4,227,143.23 29 \$407,850.00	494 562 \$116,194,068.84
2005	\$12,221,000.00 5 \$4,754,800.00 32	\$15,569,701.00 19 \$2,110,245.00 12	\$26,847,000.00 2 \$1,485,500.00 4	262 \$40,347,884.00 262 1	2,288,000.00 22 0			180,000.00 62 0 \$0.00 0	129 \$1,210,745.00 31 \$252,902.00	504 505 \$122,534,777.00
2004	\$10,203,005.00 19 \$3,015,208.05 43	\$7,521,914.00 17 \$756,775.00 7	\$275,000.00 1 \$676,100.00 3	264 \$35,503,300.00 264 0	0.00 0 0	10.00	00,000.00 98 0	\$0.00 0 1 \$1,800,000.00 36	96 \$1,078,050.00 33 \$326,308.00	398 486 \$71,955,660.05
2003	\$7,177,500.00 10 \$6,229,928.00 38	\$1,095,525.00 7 \$65,155.32 9	\$0.00 0 \$113,487.00 5	197 \$23,615,800.00 197 0	0.00 0 2	\$110,000.00 2 0	\$0.00 0	\$0.00 0 \$0.00 0	78 \$1,036,150.00 25 \$182,800.00	199 371 \$39,626,345.32
2002	\$3,976,045.00 8 \$2,479,850.00 51	\$2,165,950.00 6 \$841,607.00 12	\$0.00 0 \$384,488.00 3	286 \$32,760,400.00 286 0	0.00 0 14	\$770,000.00 14 0		737,000.00 8 0 \$0.00 0	101 \$843,523.77 19 \$127,000.00	308 503 \$45,085,863.77
2001	\$4,156,000.00 9 \$1,155,220.00 23	\$3,093,119.00 17 \$2,734,000.00 10	\$0.00 0 \$7,210,686.00 6	183 \$20,842,475.00 183 0	0.00 0 2	\$110,000.00 2 1 \$1,50		390,000.00 12 0 \$0.00 0	97 \$931,896.46 28 \$199,601.00	221 379 \$42,822,997.46
2000	\$2,819,200.00 9 \$6,198,902.00 28	\$2,812,800.00 12 \$1,247,700.00 15	\$15,769,100.00 2 \$0.00 0	140 \$15,975,396.45 140 0	0.00 0 2	\$166,550.00 2 0		234,000.00 3 0 \$0.00 0	65 \$1,123,725.00 26 \$244,100.00	145 300 \$46,591,473.45
1999	\$11,471,000.00 16 \$873,600.00 18	\$3,615,474.00 8 \$600,000.00 4	\$10,240,159.00 9 \$1,361,000.00 4	99 \$11,624,500.00 99 0	0.00 0 5	\$250,000.00 5 0		148,000.00 16 0 \$0.00 0	36 \$1,283,600.00 29 \$262,800.00	120 231 \$42,730,133.00
1998	\$425,000.00 5 \$1,791,400.00 22	\$2,820,000.00 10 \$1,459,000.00 10	\$0.00 0 \$2,848,000.00 3	125 \$14,110,150.00 125 0	0.00 0 0	\$0.00 0 1 \$10	00,000.00 18 3 \$1,6	353,700.00 24 0 \$0.00 0	33 \$1,330,300.00 34 \$222,900.00	167 246 \$26,760,450.00

Permit Totals By Month

	Year																														
Month	2018	Prts	2017	Prts	2016 Pi	rts.	2015 Prts.	2014		2013	Prts.	2012	Prts.	2011	Prts.		2010	Prts.	2009	Prts.		2008	Prts.	2007 Prts.		2006	Prts.	2005	Prts.	2004	Prts.
January	\$605,000.00	13	\$1,321,500.00	13	\$7,054,802.00	47 \$	15,727,107.00 45	\$9,641,96	7.00 34	\$16,571,322.0	0 34	\$9,843,782	.00 41	\$4,007,442.00	17	ו ר	\$2,921,689.00	22	\$509,660.00	16	1	\$1,162,790.00	21	\$8,455,848.36 41	_	\$3,302,200.00	32	\$22,711,300.00	25	\$1,408,300.00	13
February	\$1,572,500.00	12	\$2,296,675.00	13	\$2,728,153.00	15 \$	16,134,693.00 34	\$3,106,40	5.00 22	\$20,277,942.0	0 35	\$5,921,349	.00 39	\$5,177,519.00	42	7 i	\$4,503,110.00	37	\$1,450,620.00	11	1	\$3,211,995.00	26	\$6,705,420.00 38		\$8,850,180.00	30	\$18,045.00	27	\$1,564,908.00	19
March	\$1,631,900.00	12	\$1,689,285.00	19	\$3,046,202.00	8 \$	12,368,760.00 37	\$17,896,50	6.00 46	\$15,129,704.0	0 40	\$11,019,339		\$11,659,028.00	49	7 [\$8,633,282.00	33	\$2,639,636.00	19		\$6,410,843.00	35	\$9,120,486.00 55		\$3,950,100.00	33	\$2,323,500.00	43	\$3,112,700.00	34
April	\$1,989,447.00	11	\$4,521,500.00	22	\$2,747,500.00	18	\$5,461,624.00 28	\$25,769,35	8.00 53	\$15,550,111.0	0 60	\$16,831,382	.00 73	\$6,640,399.00	52	7 [\$24,404,756.00	43	\$5,489,602.00	47		\$8,647,580.00	66	\$25,656,149.00 83		\$10,079,956.23	63	\$5,512,500.00	56	\$5,338,004.00	55
May	\$2,026,966.00	17	\$3,305,210.00	26	\$4,711,860.00	31 \$	\$12,184,500.00 31	\$11,479,05	1.00 41	\$14,441,694.0	0 68	\$12,923,566	.00 65	\$13,135,221.00	66] [\$8,517,814.00	61	\$4,793,090.00	32		\$14,069,415.00	63	\$9,668,142.27 84		\$7,296,800.00	56	\$1,958,820.00	48	\$6,258,458.00	57
June	\$0.00	0 0	\$2,170,550.00	24	\$4,775,267.00	31	\$9,508,843.00 43	\$20,398,81	7.50 72	\$15,262,102.0	0 42	\$25,485,962		\$62,468,338.00	76] [\$9,298,207.00	75	\$4,250,770.00	67		\$13,385,210.00	59	\$7,381,325.90 73		\$10,943,428.50	44	\$14,557,122.00	41	\$5,040,200.00	43
July	\$0.00	0 0	\$4,419,898.15	28	\$2,990,988.00	35	\$6,116,643.00 40	\$16,013,18	0.00 100	\$10,046,012.0	0 68	\$17,070,081	.00 57	\$5,852,708.00	55	1 [\$6,836,736.00	53	\$2,340,212.00	35		\$11,746,544.00	53	\$12,571,670.91 72		\$6,858,905.45	45	\$12,652,400.00	50	\$8,690,150.00	74
August	\$0.00	0	\$5,408,500.00	30	\$1,951,484.00	14	\$4,383,270.61 20	\$18,386,64	9.00 58	\$37,981,877.0	0 53	\$10,762,224	.00 64	\$35,815,628.00	58	7 I	\$5,220,969.00	66	\$7,162,783.00	38		\$3,266,984.73	44	\$7,362,423.13 69		\$13,017,222.00	74	\$1,226,200.00	62	\$8,513,795.00	51
September	\$0.00	0	\$2,302,500.00	13	\$1,936,700.00	16	\$9,521,830.00 34	\$11,913,01	6.00 54	\$13,713,157.0	0 50	\$11,955,703	.00 44	\$10,097,418.00	55	7 [\$6,262,429.00	52	\$3,308,198.00	38		\$5,195,970.00	42	\$9,688,940.00 46		\$4,998,629.79	41	\$6,954,200.00	61	\$6,093,055.00	36
October	\$0.00	0	\$1,659,000.00	9	\$3,587,500.00 2	22 \$	\$10,116,071.00 27	\$20,114,97	2.00 62	\$7,560,858.8	7 56	\$25,547,142	.00 41	\$10,614,332.00	45	7 [\$26,536,985.00	42	\$10,417,382.00	46		\$5,031,700.00	34	\$4,900,617.86 54		\$10,550,303.00	52	\$1,602,959.00	38	\$5,111,300.00	32
November	\$0.00	0 0	\$1,584,500.00	9	\$659,900.00	11 \$	15,894,530.00 20	\$12,644,45	8.00 33	\$14,159,143.0	0 43	\$35,860,820	.00 46	\$9,364,805.00	34] [\$6,424,861.00	44	\$3,316,327.00	26		\$5,391,130.00	39	\$10,364,620.00 35		\$19,402,838.86	55	\$9,295,245.00	27	\$13,504,140.00	32
December	\$0.00	0 0	\$10,053,500.00	6	\$594,400.00	9	\$1,852,553.00 16	\$5,370,50	0.00 24	\$7,715,239.4	2 36	\$5,550,784	.00 32	\$5,492,734.00	29	1 [\$2,903,377.00	18	\$2,042,123.00	16		\$18,535,391.00	20	\$2,752,720.00 17		\$5,697,483.00	30	\$2,130,590.00	22	\$6,866,900.00	27
Totals	\$ 7,825,813.00	65	\$ 40,732,618.15	212	\$36,784,756.00 2	57 \$11	19,270,424.61 375	\$172,734,879	9.50 599	\$188,409,162.2	585	\$188,772,134	00 583 \$	180,325,572.00	578] [\$112,464,215.00	546	\$47,720,403.00	391		\$96,055,552.73	502	\$ 114,628,363.43 667		\$104,948,046.83	555	\$80,942,881.00	500	\$71,501,910.00	473

Quick Reference

Development	Permits	Value \$	Dwelling Units
Single Detached Dwelling	14	\$4,204,000.00	14
Semi-Detached Dwellings	0	\$0.00	0
Mobile Homes	0	\$0.00	0
Row/Townhouses	0	\$0.00	0
Apartments	0	\$0.00	0
Residential Improvements	33	\$542,000.00	N/A
Garages	0	\$0.00	N/A
New Commercial	1	\$400,000.00	N/A
Commercial Improvements	14	\$2,002,347.00	N/A
New Industrial	0	\$0.00	N/A
Industrial Improvements	0	\$0.00	N/A
New Institutional	0	\$0.00	N/A
Insitutional Improvements	3	\$677,466.00	N/A

1998	Prts.	1999	Prts.
\$1,911,500.00	16	\$1,584,000.00	12
\$2,391,050.00	22	\$1,504,000.00	13
\$1,058,500.00	16	\$1,259,800.00	14
\$1,815,000.00	22	\$5,002,600.00	17
\$2,017,200.00	27	\$6,237,800.00	24
\$3,637,000.00	28	\$7,620,759.00	24
\$2,729,900.00	27	\$1,174,000.00	15
\$3,195,200.00	25	\$1,365,300.00	19
\$1,189,800.00	17	\$4,910,274.00	30
\$3,310,100.00	19	\$2,706,500.00	15
\$1,613,200.00	13	\$7,610,600.00	30
\$1,372,000.00	13	\$2,125,500.00	20
\$26 240 450 00	245	\$43,101,133,00	233

		1 1	
2000	Prts.	2001	Prts.
\$1,686,183.00	14	\$1,768,500.00	19
\$770,000.00	11	\$4,469,852.00	18
\$2,099,000.00	20	\$2,366,000.00	21
\$3,472,800.00	30	\$3,593,204.46	32
\$13,686,183.00	47	\$8,421,045.00	77
\$2,454,275.00	21	\$3,449,629.00	33
\$6,082,294.00	38	\$3,980,900.00	40
\$2,732,287.00	34	\$3,616,300.00	42
\$3,275,400.00	29	\$3,702,894.00	29
\$7,946,976.00	26	\$2,338,856.00	30
\$1,234,000.00	15	\$1,629,986.00	18
\$1,680,108.45	15	\$1,658,380.00	20
\$47,119,506,45	300	\$40,995,546,46	379

ı			
ľ	2002	Prts.	2001
Г			
L	\$3,080,500.00	19	768,500.00
L	\$3,136,650.00	18	,469,852.00
L	\$2,553,700.00	21	,366,000.00
	\$5,208,986.00	32	,593,204.46
Г	\$4,052,540.00	77	,421,045.00
Г	\$4,276,154.77	33	,449,629.00
	\$6,042,896.00	40	,980,900.00
Г	\$5,817,987.00	42	,616,300.00
	\$3,158,100.00	29	,702,894.00
Г	\$3,746,800.00	30	,338,856.00
	\$920,500.00	18	,629,986.00
	\$2,757,500.00	20	,658,380.00
Τ	\$44,752,313,77	379	995 546 46

2003	Prts.
\$1,401,500.00	16
\$893,947.00	11
\$5,252,000.00	22
\$2,968,651.32	31
\$2,081,840.00	35
\$5,346,800.00	43
\$4,030,500.00	42
\$2,401,003.00	32
\$4,201,125.00	38
\$4,078,700.00	44
\$5,165,861.00	28
\$2.269.564.00	25

2018 ALBERTA VS. SASKATCHEWAN PERMIT TOTALS

Alberta

	Resid	dential						Prt	Commercial \$	Prt	Industrial \$	Prt	Institutional \$
	Prt	New Dwelling \$	#	Prt	Improvement \$	Prt	Garage \$	FIL	Commercial \$	FIL	แนนธนาสา จ	FIL	Ilistitutional \$
January	0	\$0.00	0	3	\$55,000.00	0	\$0.00	3	\$295,000.00	0	\$0.00	0	\$0.00
February	3	\$1,079,000.00	3	3	\$96,000.00	0	\$0.00	2	\$129,000.00	0	\$0.00	0	\$0.00
March	0	\$0.00	0	4	\$16,000.00	0	\$0.00	6	\$1,075,900.00	0	\$0.00	1	\$40,000.00
April	3	\$1,140,000.00	3	1	\$20,000.00	0	\$0.00	2	\$582,447.00	0	\$0.00	0	\$0.00
May	2	\$560,000.00	2	6	\$16,500.00	0	\$0.00	1	\$280,000.00	0	\$0.00	0	\$0.00
June	0	\$0.00	0	0	\$0.00	0	\$0.00	0	\$0.00	0	\$0.00	0	\$0.00
July	0	\$0.00	0	0	\$0.00	0	\$0.00	0	\$0.00	0	\$0.00	0	\$0.00
August	0	\$0.00	0	0	\$0.00	0	\$0.00	0	\$0.00	0	\$0.00	0	\$0.00
September	0	\$0.00	0	0	\$0.00	0	\$0.00	0	\$0.00	0	\$0.00	0	\$0.00
October	0	\$0.00	0	0	\$0.00	0	\$0.00	0	\$0.00	0	\$0.00	0	\$0.00
November	0	\$0.00	0	0	\$0.00	0	\$0.00	0	\$0.00	0	\$0.00	0	\$0.00
December	0	\$0.00	0	0	\$0.00	0	\$0.00	0	\$0.00	0	\$0.00	0	\$0.00
Total	8	\$2,779,000.00	8	17	\$203,500.00	0	\$0.00	14	\$2,362,347.00	0	\$0.00	1	\$40,000.00

Total Permi	ts	
Permits	Value \$	Dwellings
6	\$350,000.00	0
8	\$1,304,000.00	3
11	\$1,131,900.00	0
6	\$1,742,447.00	3
9	\$856,500.00	2
0	\$0.00	0
0	\$0.00	0
0	\$0.00	0
0	\$0.00	0
0	\$0.00	0
0	\$0.00	0
0	\$0.00	0
40	\$5,384,847.00	8

61.54% 68.81% 57.149	6
----------------------	---

Saskatchewan

	Residential						Prt	Commercial \$	Prt	Industrial \$	Prt	Institutional \$	
	Prt	New Dwelling \$	#	Prt	Improvement \$	Prt	Garage \$	rit	Commercial \$	ΓIL	แนนธนาสา จ	ΓIL	แเรแนแบบสา จ
	1	\$180,000.00	1	5	\$35,000.00	0	\$0.00	1	\$40,000.00	0	\$0.00	0	\$0.00
y	1	\$155,000.00	1	3	\$113,500.00	0	\$0.00	0	\$0.00	0	\$0.00	0	\$0.00
	0	\$0.00	0	0	\$0.00	0	\$0.00	0	\$0.00	0	\$0.00	1	\$500,000.00
	1	\$225,000.00	1	4	\$22,000.00	0	\$0.00	0	\$0.00	0	\$0.00	0	\$0.00
	3	\$865,000.00	3	4	\$168,000.00	0	\$0.00	0	\$0.00	0	\$0.00	1	\$137,466.00
	0	\$0.00	0	0	\$0.00	0	\$0.00	0	\$0.00	0	\$0.00	0	\$0.00
	0	\$0.00	0	0	\$0.00	0	\$0.00	0	\$0.00	0	\$0.00	0	\$0.00
	0	\$0.00	0	0	\$0.00	0	\$0.00	0	\$0.00	0	\$0.00	0	\$0.00
ber	0	\$0.00	0	0	\$0.00	0	\$0.00	0	\$0.00	0	\$0.00	0	\$0.00
	0	\$0.00	0	0	\$0.00	0	\$0.00	0	\$0.00	0	\$0.00	0	\$0.00
er	0	\$0.00	0	0	\$0.00	0	\$0.00	0	\$0.00	0	\$0.00	0	\$0.00
er	0	\$0.00	0	0	\$0.00	0	\$0.00	0	\$0.00	0	\$0.00	0	\$0.00
	- 6	£4 40E 000 00	6	16	¢220 500 00		фо оо		£40,000,00		фо оо		¢607.466.00
	6	\$1,425,000.00	6	16	\$338,500.00	0	\$0.00	1	\$40,000.00	U	\$0.00	2	\$637,466

Total Permits							
Permits	Value \$	Dwellings					
7	\$255,000.00	1					
4	\$268,500.00	1					
1	\$500,000.00	0					
5	\$247,000.00	1					
8	\$1,170,466.00	3					
0	\$0.00	0					
0	\$0.00	0					
0	\$0.00	0					
0	\$0.00	0					
0	\$0.00	0					
0	\$0.00	0					
0	\$0.00	0					
_							
25	\$2,440,966.00	6					

	% of Total Permits	38.46%	31.19%	42.86%
--	--------------------	--------	--------	--------

Monthly Totals

	Drto	Value ¢	Dwell
	Prts	Value \$	#
January	13	\$605,000.00	1
February	12	\$1,572,500.00	4
March	12	\$1,631,900.00	0
April	11	\$1,989,447.00	4
May	17	\$2,026,966.00	5
June	0	\$0.00	0
July	0	\$0.00	0
August	0	\$0.00	0
September	0	\$0.00	0
October	0	\$0.00	0
November	0	\$0.00	0
December	0	\$0.00	0
	•		•

Year To Date	65	\$7.825.813.00	14





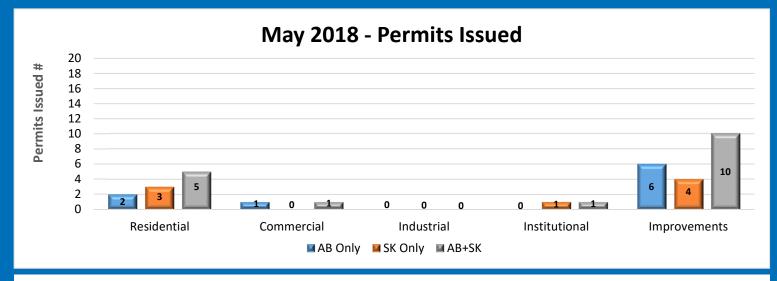





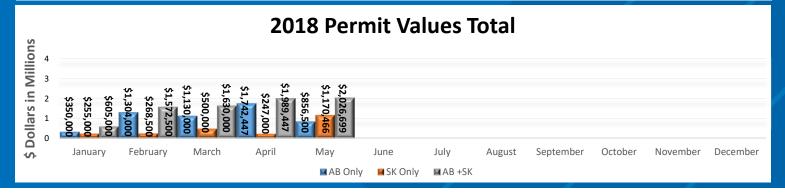
Permits issued in 2018

Permit value in 2018

New Dwellings in 2018







Year	2014	2015	2016	2017	2018	
# of Permits	599	375	257	212	65	
Permit Value	\$172,734,879	\$119,270,424	\$36,784,756	\$40,732,618	\$7,825,813	
# of New Dwellings	590	124	58	63	14	

MAY 2018							
Permit Number	Project Type of Work		Construction Value Total		Construction Location	Lot/Block/Plan	
AB							
LYDB004318LD	Commercial	Renovation	\$	280,000.00	5904 44 Street	A 5424 HW	
	1	AB TOTAL	\$	280,000.00			
LYDB006318LD	Residential	New Construction	\$	210,000.00	6008 17 Street	29 12 152 0465	
LYDB004518LD	Residential	New Construction	\$	350,000.00	6107 18 Street Close	29 14 142 4772	
	2	AB TOTAL	\$	560,000.00			
LYDB005118LD	Residential	Deck	\$	1,000.00	3613 71 Avenue	11 23 132 4708	
LYDB006018LD	Residential	Deck	\$	7,000.00	6203 18 Street Close	34 14 142 4772	
LYDB006518LD	Residential	Basement Alteration	\$	1,000.00	5519 48 Street	44 320HW	
LYDB006118LD	Residential	Deck	\$	4,000.00	6736 28 Street	11 20 112 1081	
LYDB006718LD	Residential	Deck	\$	2,000.00	1808 61 Avenue	5 14 132 4845	
LYDB006818LD	Residential	Deck	\$	1,500.00	2017 63 Avenue	10 7 042 2828	
	6	AB TOTAL	\$	16,500.00			
	9	AB TOTAL	\$	856,500.00			
SK							
		Renovation;					
LYDB005218LD	Institutional	Classroom	\$	137,466.00	4808 45 Avenue	1 B 101478461	
		Conversion					
	1	SK TOTAL	\$	137,466.00			
LYDB005318LD	Residential	New Construction	\$	430,000.00	1313 47 Avenue Close	16 13 102176681	
LYDB005918LD	Residential	New Construction	\$	210,000.00	4608 16 Street	21 11 102195839	
LYDB005618LD	Residential	New Construction	\$	225,000.00	4627 13 Street	3 10 102176681	
	3	SK TOTAL	\$	865,000.00			
LYDB005718LD	Residential	Deck	\$	8,000.00	4303 33 Street	40 11 101860567	
LYDB006218LD	Residential	Renovation Fire Damage	\$	130,000.00	2816 45 Avenue	44 8 85B05629	
LYDB007118LD	Residential	Basement Development	\$	15,000.00	4707 39 Street	1 9 60B03968	
LYDB006418LD	Residential	Basement Development	\$	15,000.00	3325 41 Avenue	39 2 102194276	
	4	SK TOTAL	\$	168,000.00			
	8	SK TOTAL	\$	1,170,466.00			

17	SK TOTAL	\$	1,170,466.00	8 SK PERMIT		
PERMITS	AB TOTAL	\$	856,500.00	9 AB PERMITS		
ISSUED	AB + SK		066 00			
1330ED	TOTAL		\$2,026,966.00			