City of Lloydminster 2021 Building Statistics

Year To Date

Month	Commercial		Industrial		Institutional		Res	idential																	Per	mit Total
Wiorian	New Prt.	Improvement Prt.	New I	Prt. Improvement Prt.	New Pri	t. Improvement Prt.	Prt.	New Single Det.	#	Prt.	Semi-Detached	#	Prt. Mo	bile Home	#	Prt.	New Apartment #	Prt.	New Rowhouse #	Prt.	New Townhouse #	Prt.	Improvement Prt.	Garage # of Dwellings	Prts.	Value (\$)
January	\$0.00 0	\$0.00 0	\$0.00	0 \$1,000,000.00 1	\$0.00	\$0.00 0	1	\$315,000.00	2	0	\$0.00	0	0	\$0.00	0	0	\$0.00 0	0	\$0.00 0	0	\$0.00 0	2	\$41,000.00 0	\$0.00 2	4	\$1,356,000.00
February	\$0.00 0	\$0.00 0	\$0.00	0 \$0.00 0	\$0.00 0	\$0.00 0	0	\$0.00	0	0	\$0.00	0	0	\$0.00	0	0	\$0.00 0	0	\$0.00 0	0	\$0.00 0	0	\$0.00 0	\$0.00	0	\$0.00
March	\$0.00 0	\$0.00 0	\$0.00	0 \$0.00 0	\$0.00 0	\$0.00 0	0	\$0.00	0	0	\$0.00	0	0	\$0.00	0	0	\$0.00 0	0	\$0.00 0	0	\$0.00 0	0	\$0.00 0	\$0.00	0	\$0.00
April	\$0.00 0	\$0.00 0	\$0.00	0 \$0.00 0	\$0.00 0	\$0.00 0	0	\$0.00	0	0	\$0.00	0	0	\$0.00	0	0	\$0.00 0	0	\$0.00 0	0	\$0.00 0	0	\$0.00 0	\$0.00	0	\$0.00
May	\$0.00 0	\$0.00 0	\$0.00	0 \$0.00 0	\$0.00 0	\$0.00 0	0	\$0.00	0	0	\$0.00	0	0	\$0.00	0	0	\$0.00 0	0	\$0.00 0	0	\$0.00 0	0	\$0.00 0	\$0.00	0	\$0.00
June	\$0.00 0	\$0.00 0	\$0.00	0 \$0.00 0	\$0.00 0	\$0.00 0	0	\$0.00	0	0	\$0.00	0	0	\$0.00	0	0	\$0.00 0	0	\$0.00 0	0	\$0.00 0	0	\$0.00 0	\$0.00	0	\$0.00
July	\$0.00 0	\$0.00 0	\$0.00	0 \$0.00 0	\$0.00 0	\$0.00 0	0	\$0.00	0	0	\$0.00	0	0	\$0.00	0	0	\$0.00 0	0	\$0.00 0	0	\$0.00 0	0	\$0.00 0	\$0.00	0	\$0.00
August	\$0.00 0	\$0.00 0	\$0.00	0 \$0.00 0	\$0.00 0	\$0.00 0	0	\$0.00	0	0	\$0.00	0	0	\$0.00	0	0	\$0.00 0	1	\$0.00 0	0	\$0.00 0	0	\$0.00 0	\$0.00	0	\$0.00
September	\$0.00 0	\$0.00 0	\$0.00	0 \$0.00 0	\$0.00 0	\$0.00 0	0	\$0.00	0	0	\$0.00	0	0	\$0.00	0	0	\$0.00 0	0	\$0.00 0	0	\$0.00 0	0	\$0.00 0	\$0.00 0	0	\$0.00
October	\$0.00 0	\$0.00 0	\$0.00	0 \$0.00 0	\$0.00 0	\$0.00 0	0	\$0.00	0	0	\$0.00	0	0	\$0.00	0	0	\$0.00 0	0	\$0.00 0	0	\$0.00 0	0	\$0.00 0	\$0.00	0	\$0.00
November	\$0.00 0	\$0.00 0	\$0.00	0 \$0.00 0	\$0.00 0	\$0.00 0	0	\$0.00	0	0	\$0.00	0	0	\$0.00	0	0	\$0.00 0	0	\$0.00 0	0	\$0.00 0	0	\$0.00 0	\$0.00	0	\$0.00
December	\$0.00 0	\$0.00 0	\$0.00	0 \$0.00 0	\$0.00 0	\$0.00 0	0	\$0.00	0	0	\$0.00	0	0	\$0.00	0	0	\$0.00 0	0	\$0.00 0	0	\$0.00 0	0	\$0.00 0	\$0.00	0	\$0.00
	\$0.00 0	\$0.00 0	\$0.00	0 \$1,000,000.00 1	\$0.00 0	\$0.00 0	1	\$315,000.00	2	0	\$0.00	0	0	\$0.00	0	0	\$0.00 0	1	\$0.00 0	0	\$0.00 0	2	\$41,000.00 0	\$0.00 2	4	\$1,356,000.00

Year To Year Totals

Year	Commercial Industrial	Institutional	Residential	Permit Total
. oui	New Prt. Improvement Prt. New Prt.	Improvement Prt. New Prt. Improvement Prt. Prt.	New Single Det. # Prt. Semi-Detached # Prt. Mobile Home # Prt. New Apartment # Prt. New Rowhouse # Prt. New Townhouse # Prt. Improvement Prt. Garage # of Dwellings	Prts. Value (\$)
2021	\$0.00 0 \$0.00 0 \$0.00 0	\$1,000,000.00 1 \$0.00 0 \$0.00 0 1	\$315,000.00 2 0 \$0.00 0 0 \$0.00 0 0 \$0.00 0 1 \$0.00 0 0 \$0.00 0 2 \$41,000.00 0 \$0.00 2	4 \$1,356,000.00
2020	\$3,585,000.00 4 \$4,577,330.00 20 \$3,900,000.00 2	\$0.00 0 \$0.00 0 \$835,140.00 6 24	\$7,363,383.00 24 0 \$0.00 0 0 \$0.00 0 0 \$0.00 0 1 \$560,000.00 4 0 \$0.00 0 83 \$1,113,024.00 9 \$146,000.00 28	149 \$22,079,877.00
2019	\$5,875,273.50 4 \$5,461,401.29 31 \$1,900,000.00 2	\$88,000.00 3 \$0.00 0 \$1,992,500.00 6 18	\$5,688,500.00 18 0 \$0.00 0 0 \$0.00 0 0 \$0.00 0 5 \$3,023,276.00 16 0 \$0.00 0 80 \$1,049,400.00 2 \$75,000.00 40	143 \$25,153,350.79
2018	\$2,523,795.00 5 \$6,099,045.00 42 \$0.00 0	\$887,000.00 3 \$0.00 0 \$1,825,866.00 8 38	\$12,041,000.00 38 0 \$0.00 0 0 \$0.00 0 0 \$0.00 0 0 \$0.00 0 0 \$0.00 0 94 \$1,616,700.00 4 \$97,000.00 38	194 \$25,090,406.00
2017	\$10,848,000.00 5 \$6,812,660.00 46 \$1,650,000.00 2	\$476,098.15 5 \$674,000.00 1 \$760,000.00 2 51	\$16,321,900.00 51 0 \$0.00 0 0 \$0.00 0 0 \$0.00 0 0 \$1,545,000.00 8 1 \$465,000.00 4 89 \$1,020,460.00 6 \$121,500.00 63	212 \$40,732,618.15
2016	\$4,858,293.00 7 \$5,687,433.00 35 \$2,400,000.00 5	\$384,000.00 5 \$0.00 0 \$4,580,000.00 3 51	\$16,125,057.00 51 0 \$0.00 0 1 \$85,000.00 1 0 \$0.00 0 1 \$85,000.00 1 0 \$0.00 0 1 \$860,000.00 6 0 \$0.00 0 141 \$1,629,521.00 8 \$175,452.00 58	257 \$36,784,756.00
2015	\$36,380,121.00 27 \$12,764,942.00 50 \$9,579,783.00 7	\$450,030.00 3 \$0.00 0 \$14,492,183.00 6 107	\$36,733,668.00 107 0 \$0.00 0 \$0.00 0 \$0.00 0 1 \$1,000,000.00 9 2 \$1,200,000.00 8 172 \$6,414,697.61 12 \$255,000.00 124	375 \$119,270,424.61
2014	\$36,105,414.00 17 \$8,760,278.00 37 \$19,218,290.50 11	\$1,217,000.00 3 \$90,000.00 1 \$3,294,000.00 4 254		599 \$172,734,879.50
2013	\$56,345,014.42 15 \$16,718,307.00 52 \$21,371,379.00 17	\$2,985,404.00 10 \$9,000,000.00 1 \$657,651.00 7 241	\$64,885,874.00 245 0 \$0.00 0 3 \$404,000.00 3 0 \$0.00 0 28 \$13,756,506.00 132 1 \$600,367.00 4 199 \$1,440,943.87 11 \$243,716.00 384	585 \$188,409,162.29
2012	\$10,380,900.00 11 \$6,739,590.00 44 \$13,130,000.00 15	\$7,473,610.00 14 \$45,981,995.00 7 \$1,331,847.00 7 253		583 \$188,772,134.00
2011	\$11,167,059.00 17 \$7,150,574.00 42 \$25,931,706.00 27	\$521,500.00 4 \$57,541,220.00 10 \$1,210,229.00 6 234		578 \$180,325,572.00
2010	\$26,663,773.00 10 \$6,615,408.00 56 \$19,983,378.00 9	\$1,068,065.00 6 \$118,000.00 3 \$6,230,023.00 12 180		546 \$112,464,215.00
2009	\$6,953,000.00 6 \$12,225,290.00 31 \$975,000.00 1	\$1,163,500.00 6 \$1,363,000.00 2 \$110,800.00 4 81	\$18,016,975.00 81 0 \$0.00 0 6 \$660,000.00 6 1 \$3,600,000.00 24 0 \$0.00 0 1 \$471,590.00 3 230 \$1,832,793.00 24 \$366,355.00 114	393 \$47,738,303.00
2008	\$8,229,810.00 15 \$8,097,150.00 45 \$5,188,909.00 6	\$329,820.00 2 \$0.00 0 \$3,857,184.00 9 142	\$33,657,028.73 142 0 \$0.00 0 1 \$131,000.00 1 5 \$24,822,011.00 181 3 \$1,901,920.00 14 2 \$7,355,260.00 42 267 \$2,408,840.00 5 \$76,620.00 380	502 \$96,055,552.73
2007	\$21,023,000.00 13 \$13,405,450.00 45 \$5,330,000.00 9	\$4,698,100.00 10 \$0.00 0 \$2,840,421.00 7 254		669 \$118,627,261.43
2006	\$5,541,130.00 10 \$7,284,085.24 35 \$9,916,754.50 14	\$739,000.00 6 \$6,591,758.60 3 \$8,900,517.00 5 260	\$51,505,457,27 260 4 1,052,773.00 6 0 \$0.00 0 8 \$10,642,100.00 139 1 \$1,848,000.00 14 2 \$7,537,500.00 75 185 \$4,227,143.23 29 \$407,850.00 494	562 \$116,194,068.84
2005	\$12,221,000.00 5 \$4,754,800.00 32 \$15,569,701.00 19	\$2,110,245.00 12 \$26,847,000.00 2 \$1,485,500.00 4 262	\$40,347,884.00 262 1 2,288,000.00 22 0 \$0.00 0 5 \$10,967,000.00 158 3 \$4,480,000.00 62 0 \$0.00 0 129 \$1,210,745.00 31 \$252,902.00 504	505 \$122,534,777.00
2004	\$10,203,005.00 19 \$3,015,208.05 43 \$7,521,914.00 17	\$756,775.00 7 \$275,000.00 1 \$676,100.00 3 264		486 \$71,955,660.05
2003	\$7,177,500.00 10 \$6,229,928.00 38 \$1,095,525.00 7	\$65,155.32 9 \$0.00 0 \$113,487.00 5 197	\$23,615,800.00 197 0 0.00 0 2 \$110,000.00 2 0 \$0.00 0 0 \$0.00 0 0 \$0.00 0 78 \$1,036,150.00 25 \$182,800.00 199	371 \$39,626,345.32
2002	\$3,976,045.00 8 \$2,479,850.00 51 \$2,165,950.00 6	\$841,607.00 12 \$0.00 0 \$384,488.00 3 286	\$32,760,400.00 286 0 0.00 0 14 \$770,000.00 14 0 \$0.00 0 3 \$737,000.00 8 0 \$0.00 0 101 \$843,523.77 19 \$127,000.00 308	503 \$45,085,863.77
2001	\$4,156,000.00 9 \$1,155,220.00 23 \$3,093,119.00 17	\$2,734,000.00 10 \$0.00 0 \$7,210,686.00 6 183	\$20,842,475.00 183 0 0.00 0 2 \$110,000.00 2 1 \$1,500,000.00 24 3 \$890,000.00 12 0 \$0.00 0 97 \$931,896.46 28 \$199,601.00 221	379 \$42,822,997.46
2000	\$2,819,200.00 9 \$6,198,902.00 28 \$2,812,800.00 12	\$1,247,700.00 15 \$15,769,100.00 2 \$0.00 0 140	\$10,010,000,00 0 0 \$1,120,120,00 10 0 \$2,141,100,00 110 110 110 110 110 110 110 110	300 \$46,591,473.45
1999	\$11,471,000.00 16 \$873,600.00 18 \$3,615,474.00 8	\$600,000.00 4 \$10,240,159.00 9 \$1,361,000.00 4 99	\$11,624,500.00 99 0 0.00 0 5 \$250,000.00 5 0 \$0.00 0 3 \$1,148,000.00 16 0 \$0.00 0 36 \$1,283,600.00 29 \$262,800.00 120	231 \$42,730,133.00
1998	\$425,000.00 5 \$1,791,400.00 22 \$2,820,000.00 10	\$1,459,000.00 10 \$0.00 0 \$2,848,000.00 3 125	\$14,110,150.00 125 0 0.00 0 0 \$0.00 0 1 \$100,000.00 18 3 \$1,653,700.00 24 0 \$0.00 0 33 \$1,330,300.00 34 \$222,900.00 167	246 \$26,760,450.00

Permit Totals By Month

Month	2021	Prts	2020	Prts	2019	Prts	2018 Prts	2017	Prts	2016	Prts.	2015	Prts.	2014	Prts.	2013	Prts.	2012	Prts.	2011	Prts.	2010	Prts.	2009	Prts.	2008	Prts.	2007	Prts.	2006	Prts.
January	\$1,356,000.00	0 4	\$171,661.00	9	\$1,294,000.00	13	\$605,000.00 13	\$1,321,5	00.00 13	\$7,054,802.0	47	\$15,727,107.00	45	\$9,641,967.00	34	\$16,571,322.00	34	\$9,843,782.00	41	\$4,007,442.00	17	\$2,921,689.00	22	\$509,660.00	16	\$1,162,790.00	21	\$8,455,848.36	41	\$3,302,200.00	32
February	\$0.00	0 0	\$1,536,500.00	7	\$1,705,000.00	7	\$1,572,500.00 12	\$2,296,6	75.00 13	\$2,728,153.0	15	\$16,134,693.00	34	\$3,106,405.00	22	\$20,277,942.00	35	\$5,921,349.00	39	\$5,177,519.00	42	\$4,503,110.00	37	\$1,450,620.00	11	\$3,211,995.00	26	\$6,705,420.00	38	\$8,850,180.00	30
March	\$0.00	0 0	\$47,600.00	3	\$3,541,000.00	11	\$1,631,900.00 12	\$1,689,2	35.00 19	\$3,046,202.0	8	\$12,368,760.00	37	\$17,896,506.00	46	\$15,129,704.00	40	\$11,019,339.00	34	\$11,659,028.00	49	\$8,633,282.00	33	\$2,639,636.00	19	\$6,410,843.00	35	\$9,120,486.00	55	\$3,950,100.00	33
April	\$0.00	0 0	\$576,000.00	6	\$1,654,954.00	22	\$1,989,447.00 11	\$4,521,5	00.00 22	\$2,747,500.0	18	\$5,461,624.00	28	\$25,769,358.00	53	\$15,550,111.00	60	\$16,831,382.00	73	\$6,640,399.00	52	\$24,404,756.00	43	\$5,489,602.00	47	\$8,647,580.00	66	\$25,656,149.00	83	\$10,079,956.23	63
May	\$0.00	0 0	\$760,250.00	12	\$1,375,247.29	18	\$2,026,966.00 17	\$3,305,2	10.00 26	\$4,711,860.0	31	\$12,184,500.00	31	\$11,479,051.00	41	\$14,441,694.00	68	\$12,923,566.00	65	\$13,135,221.00	66	\$8,517,814.00	61	\$4,793,090.00	32	\$14,069,415.00	63	\$9,668,142.27	84	\$7,296,800.00	56
June	\$0.00	0 0	\$121,500.00	15	\$2,949,773.50	16	\$2,932,000.00 31	\$2,170,5	50.00 24	\$4,775,267.0	31	\$9,508,843.00	43	\$20,398,817.50	72	\$15,262,102.00	42	\$25,485,962.00	47	\$62,468,338.00	76	\$9,298,207.00	75	\$4,250,770.00	67	\$13,385,210.00	59	\$7,381,325.90	73	\$10,943,428.50	44
July	\$0.00	0 0	\$2,779,313.00	29	\$969,100.00	13	\$3,133,560.00 25	\$4,419,8	98.15 28	\$2,990,988.0	35	\$6,116,643.00	40	\$16,013,180.00	100	\$10,046,012.00	68	\$17,070,081.00	57	\$5,852,708.00	55	\$6,836,736.00	53	\$2,340,212.00	35	\$11,746,544.00	53	\$12,571,670.91	72	\$6,858,905.45	45
August	\$0.00	1	\$8,269,920.00	19	\$1,709,000.00	16	\$2,627,995.00 22	\$5,408,5	00.00 30	\$1,951,484.0	14	\$4,383,270.61	20	\$18,386,649.00	58	\$37,981,877.00	53	\$10,762,224.00	64	\$35,815,628.00	58	\$5,220,969.00	66	\$7,162,783.00	38	\$3,266,984.73	44	\$7,362,423.13	69	\$13,017,222.00	74
September	\$0.00	0 0	\$2,292,750.00	14	\$1,576,000.00	13	\$1,173,338.00 14	\$2,302,5	00.00 13	\$1,936,700.0	16	\$9,521,830.00	34	\$11,913,016.00	54	\$13,713,157.00	50	\$11,955,703.00	44	\$10,097,418.00	55	\$6,262,429.00	52	\$3,308,198.00	38	\$5,195,970.00	42	\$9,688,940.00	46	\$4,998,629.79	41
October	\$0.00	0 0	\$538,100.00	8	\$3,374,500.00	8	\$2,459,700.00 15	\$1,659,0	00.00 9	\$3,587,500.0	22	\$10,116,071.00	27	\$20,114,972.00	62	\$7,560,858.87	56	\$25,547,142.00	41	\$10,614,332.00	45	\$26,536,985.00	42	\$10,417,382.00	46	\$5,031,700.00	34	\$4,900,617.86	54	\$10,550,303.00	52
November	\$0.00	0 0	\$917,300.00	14	\$1,261,776.00	6	\$3,537,500.00 12	\$1,584,5	00.00 9	\$659,900.0	11	\$15,894,530.00	20	\$12,644,458.00	33	\$14,159,143.00	43	\$35,860,820.00	46	\$9,364,805.00	34	\$6,424,861.00	44	\$3,316,327.00	26	\$5,391,130.00	39	\$10,364,620.00	35	\$19,402,838.86	55
December	\$0.00	0 0	\$4,068,983.00	13	\$3,743,000.00	0	\$1,400,500.00 10	\$10,053,5	00.00	\$594,400.0	9	\$1,852,553.00	16	\$5,370,500.00	24	\$7,715,239.42	36	\$5,550,784.00	32	\$5,492,734.00	29	\$2,903,377.00	18	\$2,042,123.00	16	\$18,535,391.00	20	\$2,752,720.00	17	\$5,697,483.00	30
Totals	\$1,356,000.00	0 5	\$22,079,877.00	149	\$25,153,350.79	143 \$	25,090,406.00 194	\$ 40,732,61	8.15 212	\$36,784,756.00	257 \$	\$119,270,424.61	375	\$172,734,879.50	599	\$188,409,162.29	585	\$188,772,134.00	583	\$180,325,572.00	578	\$112,466,225.00	546	\$47,722,412.00	391	\$96,057,560.73	502	\$ 114,630,370.43	667	\$104,948,046.83	555

Quick Reference

Development	Permits	Value \$	Dwelling Units
Single Detached Dwelling	1	\$315,000.00	2
Semi-Detached Dwellings	0	\$0.00	0
Mobile Homes	0	\$0.00	0
Row/Townhouses	1	\$0.00	0
Apartments	0	\$0.00	0
Residential Improvements	2	\$41,000.00	N/A
Garages	0	\$0.00	N/A
New Commercial	0	\$0.00	N/A
Commercial Improvements	0	\$0.00	N/A
New Industrial	0	\$0.00	N/A
Industrial Improvements	1	\$1,000,000.00	N/A
New Institutional	0	\$0.00	N/A
Insitutional Improvements	0	\$0.00	N/A

Month				
	1998	Prts.	1999	Prts.
January	\$1,911,500.00	16	\$1,584,000.00	12
February	\$2,391,050.00	22	\$1,504,000.00	13
March	\$1,058,500.00	16	\$1,259,800.00	14
April	\$1,815,000.00	22	\$5,002,600.00	17
May	\$2,017,200.00	27	\$6,237,800.00	24
June	\$3,637,000.00	28	\$7,620,759.00	24
July	\$2,729,900.00	27	\$1,174,000.00	15
August	\$3,195,200.00	25	\$1,365,300.00	19
September	\$1,189,800.00	17	\$4,910,274.00	30
October	\$3,310,100.00	19	\$2,706,500.00	15
November	\$1,613,200.00	13	\$7,610,600.00	30
December	\$1,372,000.00	13	\$2,125,500.00	20
Totals	\$26,240,450.00	245	\$43,101,133.00	233

2000	Prts.
\$1,686,183.00	14
\$770,000.00	11
\$2,099,000.00	20
\$3,472,800.00	30
\$13,686,183.00	47
\$2,454,275.00	21
\$6,082,294.00	38
\$2,732,287.00	34
\$3,275,400.00	29
\$7,946,976.00	26
\$1,234,000.00	15
\$1,680,108.45	15
\$47,119,506.45	300

2001	Prts.	L	2002	Prts.
\$1,768,500.00	19	-	\$3,080,500.00	40
\$4,469,852.00	18	•	\$3,136,650.00	33
\$2,366,000.00	21	-	\$2,553,700.00	34
\$3,593,204.46	32	-	\$5,208,986.00	45
\$8,421,045.00	77	•	\$4,052,540.00	56
\$3,449,629.00	33	-	\$4,276,154.77	53
\$3,980,900.00	40		\$6,042,896.00	62
\$3,616,300.00	42	•	\$5,817,987.00	54
\$3,702,894.00	29	-	\$3,158,100.00	41
\$2,338,856.00	30		\$3,746,800.00	41
\$1,629,986.00	18	•	\$920,500.00	13
\$1,658,380.00	20	•	\$2,757,500.00	28
\$40,995,546.46	379		\$44,752,313.77	500

2003	Prts.	2004	Prts.
\$1,401,500.00	16	\$1,408,300.00	13
\$893,947.00	11	\$1,564,908.00	19
\$5,252,000.00	22	\$3,112,700.00	34
\$2,968,651.32	31	\$5,338,004.00	55
\$2,081,840.00	35	\$6,258,458.00	57
\$5,346,800.00	43	\$5,040,200.00	43
\$4,030,500.00	42	\$8,690,150.00	74
\$2,401,003.00	32	\$8,513,795.00	51
\$4,201,125.00	38	\$6,093,055.00	36
\$4,078,700.00	44	\$5,111,300.00	32
\$5,165,861.00	28	\$13,504,140.00	32
\$2,269,564.00	25	\$6,866,900.00	27
\$40,091,491.32	367	\$71.501.910.00	473

2005	Prts.
\$22,711,300.00	25
\$18,045.00	27
\$2,323,500.00	43
\$5,512,500.00	56
\$1,958,820.00	48
\$14,557,122.00	41
\$12,652,400.00	50
\$1,226,200.00	62
\$6,954,200.00	61
\$1,602,959.00	38
\$9,295,245.00	27
\$2,130,590.00	22
\$80 942 881 00	500

2021 ALBERTA VS. SASKATCHEWAN PERMIT TOTALS

Alberta

	Resid	lential						Prt	Commercial \$	Prt	Industrial \$	Prt	Institutional \$
	Prt	New Dwelling \$	#	Prt	Improvement \$	Prt	Garage \$	FIL	Commercial \$	FIL	inuusinai จ	FIL	iristitutioriai \$
January	1	\$315,000.00	2	2	\$41,000.00	0	\$0.00	0	\$0.00	0	\$0.00	0	\$0.00
February	0	\$0.00	0	0	\$0.00	0	\$0.00	0	\$0.00	0	\$0.00	0	\$0.00
March	0	\$0.00	0	0	\$0.00	0	\$0.00	0	\$0.00	0	\$0.00	0	\$0.00
April	0	\$0.00	0	0	\$0.00	0	\$0.00	0	\$0.00	0	\$0.00	0	\$0.00
May	0	\$0.00	0	0	\$0.00	0	\$0.00	0	\$0.00	0	\$0.00	0	\$0.00
June	0	\$0.00	0	0	\$0.00	0	\$0.00	0	\$0.00	0	\$0.00	0	\$0.00
July	0	\$0.00	0	0	\$0.00	0	\$0.00	0	\$0.00	0	\$0.00	0	\$0.00
August	0	\$0.00	0	0	\$0.00	0	\$0.00	0	\$0.00	0	\$0.00	0	\$0.00
September	0	\$0.00	0	0	\$0.00	0	\$0.00	0	\$0.00	0	\$0.00	0	\$0.00
October	0	\$0.00	0	0	\$0.00	0	\$0.00	0	\$0.00	0	\$0.00	0	\$0.00
November	0	\$0.00	0	0	\$0.00	0	\$0.00	0	\$0.00	0	\$0.00	0	\$0.00
December	0	\$0.00	0	0	\$0.00	0	\$0.00	0	\$0.00	0	\$0.00	0	\$0.00
Total	1	\$315,000.00	2	2	\$41,000.00	0	\$0.00	0	\$0.00	0	\$0.00	0	\$0.00

Total Permi	ts	
Permits	Value \$	Dwellings
3	\$356,000.00	2
0	\$0.00	0
0	\$0.00	0
0	\$0.00	0
0	\$0.00	0
0	\$0.00	0
0	\$0.00	0
0	\$0.00	0
0	\$0.00	0
0	\$0.00	0
0	\$0.00	0
0	\$0.00	0
3	\$356,000.00	2

% of Total Permits	75.00%	26.25%	100.00%

Monthly Totals

	D-4-	Value of	Dwell
	Prts	Value \$	#
January	4	\$1,356,000.00	2
February	0	\$0.00	0
March	0	\$0.00	0
April	0	\$0.00	0
May	0	\$0.00	0
June	0	\$0.00	0
July	0	\$0.00	0
August	0	\$0.00	0
September	0	\$0.00	0
October	0	\$0.00	0
November	0	\$0.00	0
December	0	\$0.00	0

Year To Date 4 \$1,356,000.00 2

Saskatchewan

January February March April May June July August September October November
November December

Total

	Residential		dential					Prt Commercia	Commercial ¢	Prt	Industrial \$	Prt	Institutional \$
	Prt	New Dwelling \$	#	Prt	Improvement \$	Prt	Garage \$	FIL	Commercial \$	FIL	iliuusiliai ֆ	FIL	iristitutioriai \$
ary	0	\$0.00	0	0	\$0.00	0	\$0.00	0	\$0.00	1	\$1,000,000.00	0	\$0.00
ary	0	\$0.00	0	0	\$0.00	0	\$0.00	0	\$0.00	0	\$0.00	0	\$0.00
1	0	\$0.00	0	0	\$0.00	0	\$0.00	0	\$0.00	0	\$0.00	0	\$0.00
	0	\$0.00	0	0	\$0.00	0	\$0.00	0	\$0.00	0	\$0.00	0	\$0.00
	0	\$0.00	0	0	\$0.00	0	\$0.00	0	\$0.00	0	\$0.00	0	\$0.00
	0	\$0.00	0	0	\$0.00	0	\$0.00	0	\$0.00	0	\$0.00	0	\$0.00
	0	\$0.00	0	0	\$0.00	0	\$0.00	0	\$0.00	0	\$0.00	0	\$0.00
st	0	\$0.00	0	0	\$0.00	0	\$0.00	0	\$0.00	0	\$0.00	0	\$0.00
mber	0	\$0.00	0	0	\$0.00	0	\$0.00	0	\$0.00	0	\$0.00	0	\$0.00
er	0	\$0.00	0	0	\$0.00	0	\$0.00	0	\$0.00	0	\$0.00	0	\$0.00
mber	0	\$0.00	0	0	\$0.00	0	\$0.00	0	\$0.00	0	\$0.00	0	\$0.00
mber	0	\$0.00	0	0	\$0.00	0	\$0.00	0	\$0.00	0	\$0.00	0	\$0.00
	0	\$0.00	0	0	\$0.00	0	\$0.00	0	\$0.00	1	\$1,000,000.00	0	\$0.00

Total Permi	Total Permits						
Permits	Value \$	Dwellings					
1	\$1,000,000.00	0					
0	\$0.00	0					
0	\$0.00	0					
0	\$0.00	0					
0	\$0.00	0					
0	\$0.00	0					
0	\$0.00	0					
0	\$0.00	0					
0	\$0.00	0					
0	\$0.00	0					
0	\$0.00	0					
0	\$0.00	0					
		•					
1	\$1,000,000.00	0					

% of Total Permits	25.00%	73.75%	0.00%





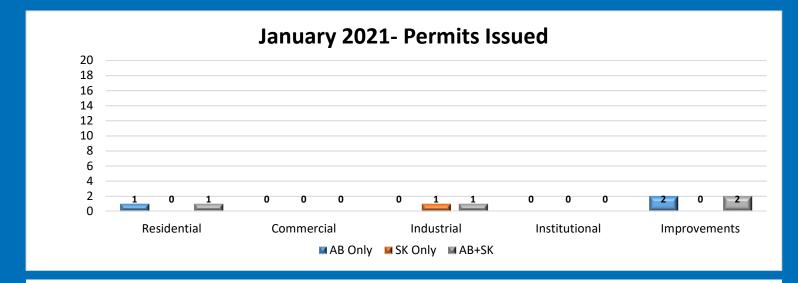
Permits issued
In January

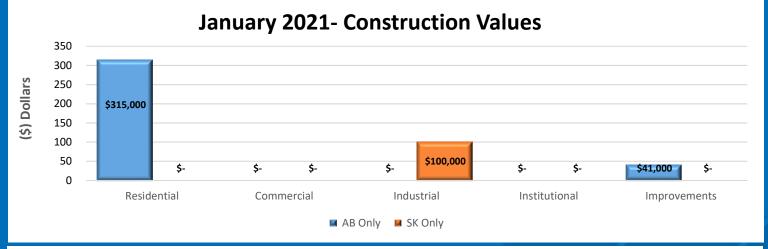



January Construction Value



New Dwellings in January







Year	2017	2018	2019	2020	2021
# of Permits	212	194	151	136	4
Consturction Value	\$40,732,618	\$25,090,406	\$25,153,350	\$16,555,494	\$1,356,000
# of New Dwellings	63	38	40	27	4

January 2021 - Permits Issued									
Permit Number Project Information		Type of Work	Construction Value Total	Construction Location	Lot/Block/Plan				
AB									
LYD B 0001 21 MU	Residential	Duplex Dwelling	\$315,000.00	6105 13 Street Close	32,16,182-3083				
	1	AB TOTAL	\$315,000.00						
LYD B 0002 21 MU	Residential	Basement Reno- Bedroom Addition	\$1,000.00	3002 51B Avenue	27,29,761-1915				
LYD B 0006 21 MU	Residential	Basement Development	\$40,000.00	7210 40 Street	14,30,092-1781				
	2	AB TOTAL	\$41,000.00						
	0	AB TOTAL	\$0.00						
	0	AD TOTAL	¢0.00						
	0	AB TOTAL	\$0.00						
	3	AB TOTAL	\$356,000.00						
SK									
LYD B 0022 20 LD	Industrial	Fire Rebuild	\$1,000,000.00	6201 50 Avenue	2,1,102159727				
	1	SK TOTAL	\$1,000,000.00						
			40.00						
	0	SK TOTAL	\$0.00						
	0	SK TOTAL	\$0.00						
	1	SK TOTAL	\$1,000,000.00						

4	SK TOTAL	\$1,000,000.00	1 SK PERMITs
PERMITS	AB TOTAL	\$356,000.00	3 AB PERMITS
ISSUED	AB + SK TOTAL	\$1,356	,000.00